"building **excellence** in materials supply"

Builders Merchant Building Index

Quarter 3 2023

(Published 29 November 2023)





"The most recent quarter has been difficult for merchants, mirroring much of what has been observed in the wider UK economy." Emile van der Ryst, Senior Client Insight Manager - Trade, GfK. Read Emile's full comment on page 6.



Contents - 1

Click links below and overleaf to visit sections.



Click links to visit pages:	Page
Quarter 3 Highlights	<u>2</u>
<u>Contents</u>	<u>3-4</u>
Introduction to Builders Merchant Building Index	<u>5</u>
<u>Overview and Insights, Emile van der Ryst, Senior Client Insight</u> <u>Manager - Trade, GfK</u>	<u>6</u>
Merchants' View, John Newcomb Chief Executive, BMF	<u>Z</u>
Quarterly sales:	
<u>Quarter 3 2023 v Quarter 2 2023 chart, by category</u>	<u>8</u>
Quarter 3 year-on-year chart, by category	<u>9</u>
Quarterly year-on-year chart, Q1 2016 to date	<u>10</u>
Quarterly indices:	
Quarterly BMBI indices table, by category	<u>11</u>
Quarterly index chart, Quarter 1 2016 to date	<u>12</u>
Quarter 3 index chart, by category	<u>13</u>
Quarterly category indices charts	<u>14-16</u>
Expert panel:	
Simon Woods, West Fraser	<u>17</u>
Krystal Williams, Pavestone UK Ltd	<u>18</u>
Matthew Whitehouse, Bostik	<u>19</u>
Kevin Tolson, Wienerberger UK	<u>20</u>
Rob McGlennon, Deceuninck UK	21

Derrick McFarland, Keystone Lintels	<u>22</u>
Gordon Parnell, British Gypsum	<u>23</u>
Neil Hargreaves, Knauf Insulation	<u>24</u>
Andrew Simpson, Hanson	<u>25</u>
lan Doherty, Owlett-Jaton	<u>26</u>
Paul Edworthy, Dulux Trade	<u>27</u>
Jim Blanthorne, Keylite Roof Windows	<u>28</u>
Chris Fisher, eci software solutions	<u>29</u>
Charles Burns, Brett Martin	<u>30</u>
Matt Wilson, Polypipe Building Products	<u>31</u>
Monthly sales:	
September year-on-year chart, by category	<u>32</u>
Monthly year-on-year chart, September 2015 to date	<u>33</u>
Four-year view: September 2023 v September 2019 chart, by	
<u>category</u>	<u>34</u>
September v August chart, by category	<u>35</u>
Other periods:	
Year-to-date year-on-year chart, by category	<u>36</u>
Year to date v 2019 sales chart, by category	<u>37</u>
Last 12 months year-on-year chart, by category	<u>38</u>
Last 12 months v 2019 chart, by category	<u>39</u>

The 'Contents' link below brings you back to this page.

Continued over the page...

Contents - 2 Click links below and on previous page to visit sections



Continued from previous page...

Click links to visit pages:	Page
Monthly and Quarterly Category Charts:	
Timber & Joinery Products	<u>40</u>
Heavy Building Materials	<u>41</u>
Decorating	<u>42</u>
<u>Tools</u>	<u>43</u>
Workwear & Safetywear	<u>44</u>
<u>Ironmongery</u>	<u>45</u>
Landscaping	<u>46</u>
Plumbing, Heating & Electrical	<u>47</u>
Renewables & Water Saving	<u>48</u>
Kitchens & Bathrooms	<u>49</u>
Miscellaneous	<u>50</u>
<u>Services</u>	<u>51</u>
Monthly indices:	
Monthly BMBI Index table, by category	<u>52</u>
Monthly BMBI Index chart, September 2015 to date	<u>53</u>
September BMBI Index chart, by category	<u>54</u>

Additional content:	
Trading days	<u>55</u>
Methodology	<u>56 – 58</u>
GfK Macro-Economic Factors	<u>59 – 63</u>
BMF Forecast Report	<u>64 - 65</u>
Brands behind BMBI	<u>66</u>
<u>Contacts</u>	<u>67</u>

Introduction:

Builders Merchant Building Index



This **Builders Merchant Building Index (BMBI)** report contains data from GfK's ground-breaking Builders Merchants Panel, which analyses data from over 80% of generalist builders' merchants' sales throughout Great Britain. GfK's Builders Merchant Point of Sale Tracking Data sets a gold standard in reliable market trends. Unlike data from sources based on relatively small samples or estimates, or sales from suppliers to the supply chain, this up-to-date data is based on actual sales from merchants to builders and other trades. It's therefore a very good proxy for housing RMI.

The monthly series tracks what is happening in the market month by month and includes an in-depth review every quarter. BMBI Index data is calculated on the 12 month base period July 2014 to June 2015. This trend series gives the industry access to far more accurate and comprehensive insights than that available to other construction sectors.

Executive Summary

Short of time and just want to read the headlines? Download an Executive Summary that provides a snapshot on value sales and trends from Britain's Builders' Merchants for Quarter 3 and September 2023 <u>here</u>.

BMBI Expert Panel

MRA Research produces the Builders Merchant Building Index, a brand of the BMF, to communicate to the wider market as the voice of the industry as well as the voice of individual Expert Brands. **Meet the Experts and read their comments on pages 17 to 31 of this report or read their previous comments** <u>here</u>.

Recognition for BMBI

One of the aims of BMBI is to reach across and beyond construction. It's now syndicated to a growing number of trade magazines in different sectors on a regular basis. Outside the industry, economists, banks, consultancies, investment bodies and the big accountants regularly refer to it and BMBI is referenced alongside the Office for National Statistics (ONS) data in the Government **Department for Business and Trade** monthly construction update. **Download the latest update here.**



More data available

This BMBI report provides valuable top-level indices but there's considerably more data available. GfK insights go much deeper and include sales value data. GfK can quantify market values and drill down into contributing categories, tracing product group performance, to focus on aspects that are critical to you.

GfK can also produce robust like-for-like market comparability tailored to the requirements of an individual business. As more merchants join to submit their monthly sales-out data the quality of this information can only become more extensive and rigorous. Merchants or suppliers who are interested in acquiring data or getting involved should contact **Emile van der Ryst at** <u>emile.van-der-ryst@gfk.com</u>.

Overview and Insights Emile van der Ryst, Senior Client Insight Manager - Trade, GfK



The most recent quarter has been a difficult one for merchants, mirroring much of what has been observed in the wider UK economy. House prices and property transactions are down against 2022 Q3, with the Bank of England increasing its interest rate to combat stubborn inflation.

Value growth is down by -3.3% in Q3 compared to 2022 Q3. While still in negative territory, this is an improvement from Q2 when value was down by -4.1%. Third quarter volumes were down by -10.5% year-on-year, with price growth sitting at 8.0%. Price growth understandably remains a key topic for readership of this publication and is worth unpacking a bit more in the following paragraph.

Historically the average price growth has always been kept at a certain level due to a consistent product mix. Over the past year the contribution of Bricks and Blocks, which have a lower individual unit price, has reduced while there has been an increase in higher priced items such as Aggregates, Cement, Insulation, Plaster and Plasterboard. These higher priced items contribute enough volume to the market, while also seeing better volume performance in the past year, to push up the average price. As a final point it's also worth mentioning that most of these had already peaked by the first quarter of this year, so price growth should see a noticeable drop over the coming months.

On a category level, Timber & Joinery has contributed most to the Q3 on Q3 decline, being down by -13.1% in value. Heavy Building Materials declined by -1.5%, while Landscaping was down by -7.0%. It's interesting to note that all the Lightside categories saw growth, which is reflective of the stronger performance of RMI in 2023. Decorating is up by 10.5%, Plumbing, Heating & Electrical by 9.1% and Tools by 9.0%. In most instances the value growth is mostly underlined by positive volume performance too, and price growth that is lower than the official UK inflation rate. This already shows some positivity in the market outside of the core categories.

The reality is that the fourth quarter will likely be difficult, as the longer-term problems associated with a cost-of-living crisis, inflationary pressures and mounting geopolitical issues continue to directly and indirectly affect new builds and project pipelines.



House prices and property transactions are down against 2022 Q3, with the Bank of England increasing its interest rate to combat stubborn inflation.

Merchants' View John Newcomb, CEO BMF



It has been another challenging quarter for the construction industry, and particularly for the housebuilding sector.

The NHBC reports that new homes completed in Q3 2023 were 15% down on completions in the same period last year. It was an even gloomier picture for new home registrations, with new home registrations for Q3 2023 down by 57% year on year. This puts new home registrations at their lowest level since the start of the pandemic in Q2 2020, and close to levels last seen in Q1 2009.

September's figures helped push the Q3 2023 estimates from the Office of National Statistics (ONS) into positive territory, which reports construction output increasing by 0.1% over Q2 2023.

However, of the nine sectors included in the ONS figures, only three saw output increase with the largest contributors being non-housing repair and maintenance (+2.0%) and private commercial new work (5.1%). Private new housing (-2.7%) was the largest negative contributor and, at -0.4% private housing repair and maintenance also fell into negative territory.

Looking to the future, the ONS shows a +3.9% rise in new orders overall, but the largest contributors were infrastructure (+14.3%) and non-housing public new work (+23.7%). Housing new orders saw an increase of just +0.8%.

The FMB's SME membership saw an overall decrease in total workload, enquiries and employment in Q3 2023, compared to the previous quarter. The slowdown in workload was driven by housebuilding falling by -7% over Q2 2023, and industrial and commercial down by -5%.

RMI work, a mainstay for many FMB members, proved the one ray of light, with Q3 workload increasing by 14% over Q2.

However, 40% of FMB members reported a decrease in enquiries for new work. Enquiries for all work types have declined, with RMI dropping by -8% quarter on quarter, housebuilding down by -20% and industrial and commercial falling by -16%.

There was little immediate change for construction in the Chancellor's Autumn Statement and the Office for Budget Responsibility warns the UK economy is poised for two years of subdued growth and higher interest rates. While the OBR believes the UK will avoid a recession, there seems little prospect of a rapid recovery.



Quarterly: Quarter on Quarter Q3 2023 sales and like-for-like sales



64 trading days this quarter v 60 trading days last quarter. Like-for-like sales take trading day differences into account.



Quarterly: This Year v Last Year Q3 2023 sales and like-for-like sales

There was no difference in trading days (64). Like-for-like sales take trading day differences into account.

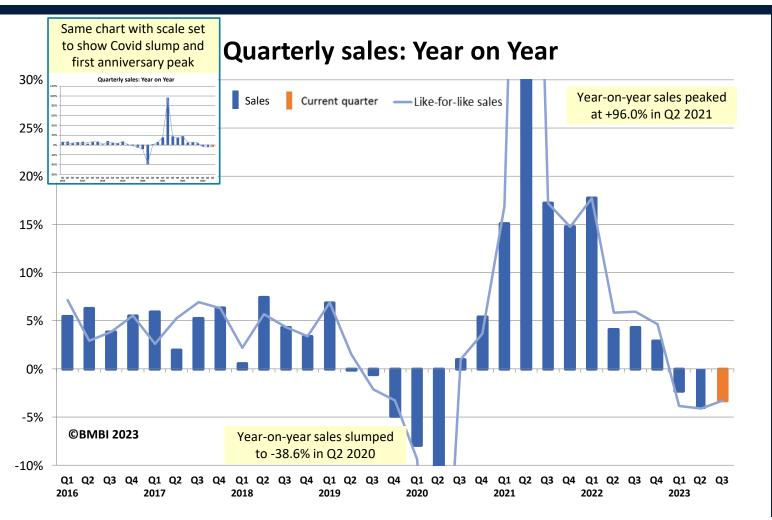




Quarterly sales: Year-on-year

Sales and Like-for-like sales

There was no difference in trading days (64). Like-for-like sales take trading day differences into account.





GFK Builders Merchants Total Category Report July 2015 to September 2023

Value sales were -3.3% lower in Quarter 3 than in Quarter 3 2022.

Quarter 3 2021* to Quarter 3 2023

Indexed on July 2014 to June 2015



QUARTERLY SALES VALUE INDEX	Index	Q3 2021	Q4 2021	Q1 2022	Q2 2022	Q3 2022	Q4 2022	Q1 2023	Q2 2023	Q3 2023
Total Builders Merchants	100	146.1	127.5	142.1	155.8	152.3	131.2	138.8	149.4	147.3
Timber & Joinery Products	100	191.9	160.7	171.7	177.5	170.6	142.3	145.5	148.5	148.3
Heavy Building Materials	100	133.3	118.7	132.7	148.8	149.2	128.8	137.1	149.5	146.9
Decorating	100	112.9	104.6	114.2	120.1	125.4	120.0	130.8	135.0	139.2
Tools	100	97.6	94.6	107.3	106.1	102.0	97.6	109.1	108.5	110.8
Workwear & Safetywear	100	98.3	113.3	117.1	112.4	121.5	130.1	134.5	117.5	123.2
Ironmongery	100	126.2	117.2	133.4	135.5	138.8	128.5	142.8	143.6	146.7
Landscaping	100	184.0	128.3	161.9	222.5	181.7	120.6	132.3	194.9	168.9
Plumbing, Heating & Electrical	100	116.7	127.2	143.0	129.8	133.2	150.9	161.3	141.7	145.4
Renewables & Water Saving	100	71.2	70.9	90.9	86.0	98.5	104.8	128.2	123.3	125.2
Kitchens & Bathrooms	100	125.3	120.8	135.7	138.3	146.9	138.2	147.4	145.4	156.2
Miscellaneous	100	122.1	114.3	130.7	128.3	130.5	119.3	134.2	129.0	132.9
Services	100	132.1	121.8	126.4	138.0	141.5	123.7	120.7	125.7	131.2

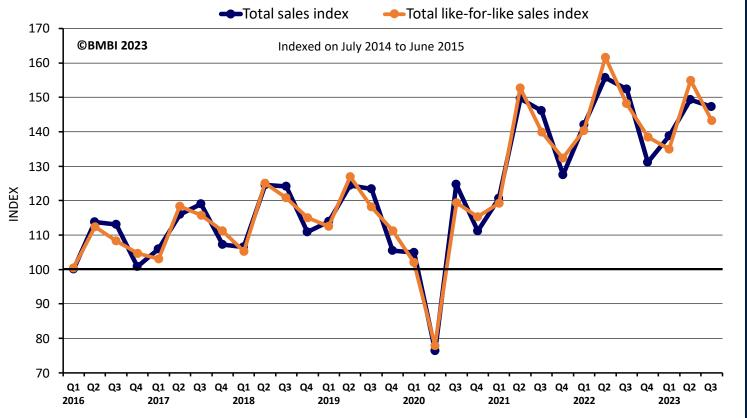
*Click the web link below to see the complete series of quarterly indices from Q2, 2015.



Quarterly: Index Sales and Like-for-like index

64 trading days this quarter v 62 trading days in the Index base period. Like-for-like sales take trading day differences into account.

Total Builders Merchants sales index v like-for-like sales index



GFK Source: GfK's Builders Merchants Total Category Report July 2015 to September 2023

Builders Merchant

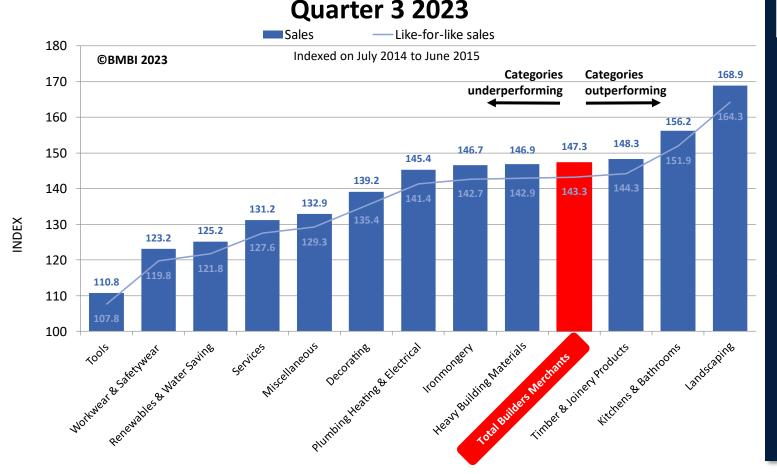
Building Index

The Quarter 3 BMBI Index was 147.3.

With two more trading days in the most recent period, the like-for-like sales index was 143.3.

Quarterly: Index and Categories Q3 2023 index

64 trading days this quarter v 62 trading days in the Index base period. Like-for-like sales take trading day differences into account.



Builders Merchant Building Index

> GFK Source: GfK's Builders Merchants Total Category Report July 2015 to September 2023

> > All categories exceeded 100.

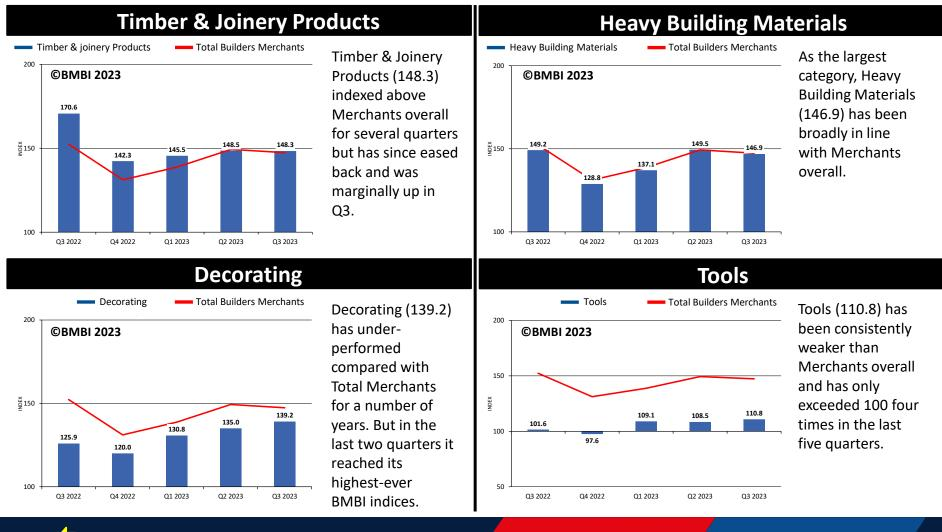
Seasonal category Landscaping (168.9) led the field followed by Kitchens & Bathrooms (156.2) and Timber & Joinery Products (148.3) with Heavy Building Materials just behind at 146.9.

Quarterly: Index and Categories - 1 Quarterly indices





Source: GfK's Builders Merchants Total Category Report July 2015 to September 2023

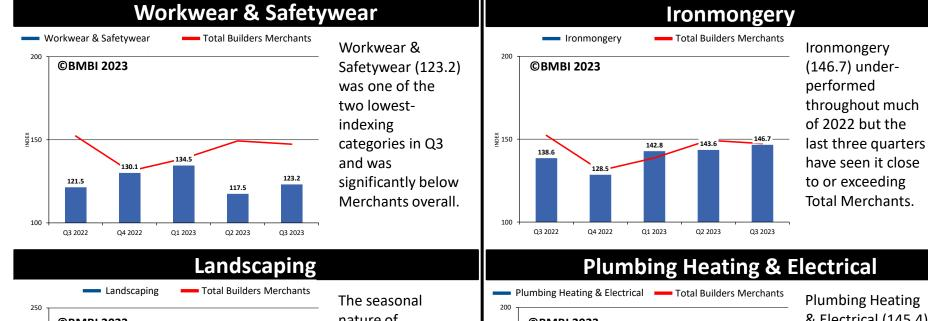


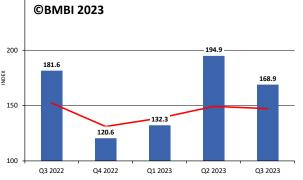
Contents www.bmbi.co.uk info@bmbi.co.uk @theBMBI

Quarterly: Index and Categories - 2 **Quarterly indices**



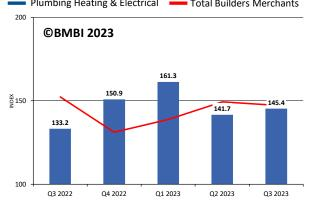
Source: GfK's Builders Merchants Total Category Report July 2015 to September 2023





nature of Landscaping (168.9) can clearly be seen over the last five quarters.





Plumbing Heating & Electrical (145.4) has a degree of seasonality, performing more strongly in autumn and winter.

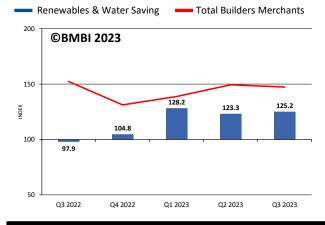
Quarterly: Index and Categories - 3 **Quarterly indices**



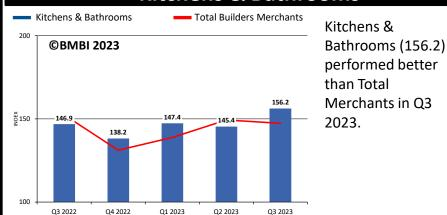


Source: GfK's Builders Merchants Total Category Report July 2015 to September 2023

Renewables & Water Saving



Renewables & Water Saving (125.2) is a small category where revenue fluctuates significantly in each quarter. It did rather better in Q3 2023 compared with Q3 last year.



Services

123.7

Q4 2022

©BMBI 2023

141.5

Q3 2022

200

ğ 150

100

Kitchens & Bathrooms



131.2

Q3 2023

125.7

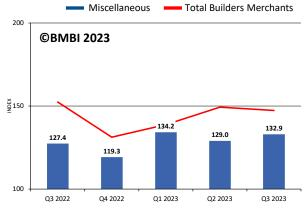
Q2 2023

120.7

Q1 2023

Services (predominantly tool/hire services) broadly follows the Total Merchants trend. indexing at 131.2 in Q3 2023.

Miscellaneous



Miscellaneous (132.9) comprises a mixed-range of products (see page 58) that have been generally weaker than Merchants overall. Q3 was slightly higher than the same quarter last year.

Expert Panel Wood-Based Panels

(Part of Timber & Joinery Products)



Simon Woods, European Sales Marketing & Logistics Director West Fraser (formerly known as Norbord) is BMBI's Expert for Wood-Based Panels.

The construction industry is no stranger to economic fluctuations and environmental concerns, however what we are currently seeing is clearly worse than the normal fluctuations.

Inflation is a critical economic indicator that directly impacts the construction industry. While it may be encouraging to see inflation falling, the rate of decline is slower than we might hope for. Interest rates have recently stopped their upward climb, providing some relief for borrowers. However, the term "higher for longer" is now a common refrain among economists. While this scenario might be advantageous for consumers in the short term, the long-term implications for construction financing need to be considered. For those of us involved in residential construction, the shift in mortgage rates is significant. The end of fixed-rate mortgages means potential homeowners will need to grapple with variable interest rates or a new fixed rate — both at much higher levels than the fixed rate they are exiting.

Construction projects often span multiple years, and contractors must anticipate potential interest rate increases, which can impact project costs and profitability and often lead to projects being shelved due to overall project costs. The lacklustre expansion of our GDP limits the availability of new projects and constrains economic opportunities for construction. Unemployment levels are a mixed bag for the construction industry. On one hand, historically low unemployment rates indicate a robust job market, which can attract skilled workers to the industry. On the other hand, the recent increase in unemployment levels is a cause for concern.

All in all, we are facing difficult conditions, which don't seem to be changing fast enough to make 2024 much more interesting than 2023.

One of the most noteworthy developments in the construction industry is the increasing prominence of timber as a construction material. As environmental concerns grow, the focus on sustainable building practices becomes more pronounced. Timber has emerged as a champion in this regard, offering a renewable and carbon-friendly alternative to traditional construction materials like concrete and steel. Timber buildings sequester carbon, promote energy efficiency, and reduce the industry's overall carbon footprint.....a positive beacon in an otherwise difficult view.



One of the most noteworthy developments in the construction industry is the increasing prominence of timber as a construction material.

As environmental concerns grow, the focus on sustainable building practices becomes more pronounced.

Expert Panel Natural Stone & Porcelain Paving

Krystal Williams, Managing Director Pavestone UK Ltd, is BMBI's Expert for Natural Stone & Porcelain Paving.

Quarter 3 saw a gradual slowdown in paving sales compared to Q2. Fortunately, this was not as steep as the quarter-onquarter drop off seen in Q3 last year.

The tail off in demand could be attributed to the exceptionally wet weather over the summer, which hampered landscaping projects, or consumers choosing to spend money on other things like holidays. But overall it does feel like a challenging time for the industry. A number of our competitors are laying off staff or restructuring and some builders' merchants are taking similar actions to remain profitable.

Pavestone is bucking the trend as we have just taken on staff. The key to our success? Working hard to win customers' business – something we didn't really have to do during the Covid home improvement boom. We are helping merchants to proactively sell paving products with training and sales support. We are also working with influencers to create a buzz on social media about our products to bring more customers to their door.

Porcelain sales continue to grow, with Indian porcelain taking market share from Italian suppliers. Shipping prices from India are now at pre-Covid levels which is helping keep the price point low. Pitted against entry level Indian porcelain, sandstone sales continue to decline.

By demand, we are now stocking 16mm porcelain slabs (standard depth is 20mm). This thinner paving will save customers a few pounds per metre, but merchants should advise landscapers on the potential pitfalls of fitting a thinner product. If the bed it's installed on is not exactly correct, it can fail, leading to call backs and complaints.

In terms of product trends, dark grey paving is losing ground to earthy, neutral toned products like greige which is growing in popularity in Europe. Following the success of our sell out marble patterned paving, which offered something unique and different to consumers, we are looking at adding more new designs for 2024.

Despite the doom and gloom and talk of recession, we remain positive that opportunities for paving sales remain strong. We just need to work harder, smarter and more creatively to secure that business.





Expert Panel Adhesives & Sealants

(Part of Decorating)





Mathew Whitehouse, Marketing Director at Bostik UK is BMBI's Expert for Adhesives and Sealants.

In Q3, as with Q2, we saw a fall in demand for private housing largely due to the increase in mortgage rates. Private housing is the largest sector of the construction industry, so the knock-on effect is a reduced footfall in builders' merchants. Forecasters have downgraded the expected construction recovery in 2024, warning the industry is now set to remain in recession until the start of 2025. Despite this, some areas of the industry - notably energy-efficiency retrofit – are continuing to perform well.

Anecdotal feedback at recent events such as Screwfix Live has shown that there's a genuine demand for more eco-friendly products from end users in the industry. When meeting with our large distribution partners, the topic of how we can support them in reaching their sustainability goals is beginning to dominate the conversation.

The adoption of sustainable suppliers is not only a moral obligation but also a strategic move for builders' merchants. Sustainable suppliers are more likely to invest in research and development, continually improving their products, making them more efficient and cost-effective. This long-term view benefits builders' merchants as they access to superior, innovative, and more environmentally friendly products.

Merchants who commit to sustainability can also gain a distinct competitive edge. They can leverage their green credentials to win tenders and contracts, demonstrating their commitment to ethical business practices.

Bostik has recently appointed a new Head of Sustainability, who will play a pivotal role in developing and implementing strategies to minimise the environmental impact of our operations. This includes reducing carbon emissions, conserving resources, and promoting circular economy principles, to further align the company with national and global sustainability targets.

The construction sector is a significant contributor to carbon emissions and resource consumption. In fact, construction creates an estimated third of the world's overall waste, and at least 40% of the world's carbon dioxide emissions. Builders' merchants, as intermediaries between suppliers and builders, have a pivotal role in reducing the industry's environmental impact. By sourcing from sustainable suppliers, they can provide more eco-friendly products and materials that promote a reduction in carbon footprint.

Merchants who commit to sustainability can also gain a distinct competitive edge. They can leverage their green credentials to win tenders and contracts, demonstrating their commitment to ethical business practices.



Expert Panel Bricks & Roof Tiles

(Part of Heavy Building Materials)



Kevin Tolson, Commercial Director Wienerberger UK is BMBI's Expert for Bricks & Roof Tiles.

The construction industry faces difficulties navigating a complex landscape, but there are glimmers of hope, illustrating the sector's adaptability and resilience.

Within construction, private housing is anticipated to be most adversely affected by the prevailing economic conditions this year. Similarly, private housing RMI is also on a downward trajectory.

However, with the Future Homes Standard consultation on the full technical specification pending release, housebuilders should soon have a clear view on what they need to do to transition to net zero emissions, allowing them more informed choices and taking advantage of new opportunities that come with this.

A record number of solar panels were installed in the first half of 2023, with an even higher uptake expected in the second half of the year. The figures could be boosted further by one of the Big Six Energy Companies, Octopus Energy, changing how easy it is to install solar panels. Traditionally, solar roofing systems have to be registered with the District Network Operator (DNO) and achieve Microgeneration Certification Scheme (MCS) certification to be paid for any energy generated and exported back to the National Grid. That certification has arguably created a backlog which has slowed the installation of solar roofing in the UK.

Octopus Energy has simplified the process by allowing self-declaration of compliance, eliminating the need for MCS certification, and removing one of the main barriers to entry. For contractors and installers, this is the ideal time to get into the solar roofing sector, as you can get going much faster than before.

Octopus Energy is also leading with smart tariffs to optimize the use of stored energy, especially with the growing importance of batteries in low carbon energy systems. This approach aligns with the goal of maximizing the benefits of renewable sources like solar PV and promoting energy use during periods of low grid demand.

The positive developments in solar energy demonstrate the adaptability of our industry, offering opportunities for both new build and RMI. Although it will be a while before the clouds begin to lift, hopefully a positive policy stimulus in the chancellor's autumn statement, as well as the announcement of the Future Homes Standard full technical specification, could help demand to start to recover next year.



The construction industry faces difficulties navigating a complex landscape, but there are glimmers of hope, illustrating the sector's adaptability and resilience.

Within construction, private housing is anticipated to be most adversely affected by the prevailing economic conditions this year. Similarly, private housing RMI is also on a downward trajectory.



Expert Panel Windows & Doors

(Part of Timber & Joinery Products)

deceuninck



Sustainability will define the UK window and door industry in the next decade.

But 'doing' is harder than discussing, or sprinkling the words sustainability and net zero throughout your marketing to imply that you take sustainability seriously, and you're further down the journey than you actually are.

Rob McGlennon, Managing Director of Deceuninck UK is BMBI's Expert for Windows & Doors.

Sustainability will define the UK window and door industry in the next decade. But 'doing' is a lot harder than discussing, or sprinkling the words sustainability and net zero throughout your marketing to imply that you take sustainability seriously, and you're further down the journey than you actually are.

'Doing' is hard work, and from a business perspective it requires serious investment and a whole company integrated focus on the journey to net zero. That means measuring ourselves against clear, quantitative targets - and no greenwashing.

Consumers are ready to buy sustainable products now. Independent research we commissioned recently, conducted by YouGov, shows that more then two thirds of end users (68%) would choose windows and doors with a higher recycled content over products that don't contain recycled content, or do at lower recycled content. Being able to lower their carbon footprint had an impact on the purchasing decisions of more than 70% of respondents. And it's not just about recycled product or reducing carbon in manufacture. High energy prices have put home energy efficient front and centre.

Sustainability is as much about energy efficiency in the home as the pivotal part that collectively the industry can play in lowering UK energy consumption and homeowners bills. This is what we're doing and how we aim to get there...

Deceuninck is doing this through our pioneering recycling programme and the commitment we've made to lower our operational carbon footprint through the Science Based Targets (SBTi) programme, making our approach to sustainability 'real' - and evidence based.

We're also working to make UK homes more energy efficient in a new generation of products, including Elegant which includes the option for enhanced performance via our Linktrusion technology, and Phoenix, our 100% recycled window which we've developed for the future. We aren't as sustainable as we want to be, but we're working to get there, and we're determined to lead and support customers do the same. This includes products we supply, support to help them reduce their environmental impact, and dedicated resource and marketing support so they can tell their sustainability story.

We're inviting the industry to join us on the sustainability journey, and spell out how in 'A guide to sustainability' available at www.deceuninck.co.uk.

Expert Panel Steel Lintels

(Part of Heavy Building Materials)



Derrick McFarland, Managing Director Keystone Lintels is BMBI's Expert for Steel Lintels.

The third quarter of 2023 has offered no optimism from the continued slide in volumes from the same time last year. As reported earlier in the year, 2022 was certainly a game of two halves with the second half average around 20% lower than the first half. Mostly this was due to a stock re-balancing in line with demand. However, 2023 reaped the impact of the previous changes in policy combined with the massive spike in inflation. This has resulted in volumes dropping another 10% or so.

We can only be hopeful that with the recent freeze on interest rates and inflation reducing, at some point in the future new house building and home improvements will once again stimulate or arrest the current volume slide. However, the next few months will only get more challenging before that improvement starts to ooze through.

Within the product range the Hi-therm lintel ranges are increasing in the overall mix as Part L builds slowly come through. Although many footings put in to beat the cut-off date have yet to be sold, we estimate what should have been a November date will now be more like February/March 2024 when the full transition is implemented in terms of lintels.

Sustainability is important to everyone at Keystone. We are committed to reducing emission in our own operations by 60% by 2030 in line with the Climate Change Conical ambition. We are committed to protecting our skilled workforce even through these low volumes times, so we have a sustained labour force to deliver on our commitments.

We have a board member for sustainability, but we also recruited 'superheroes' for each of our businesses. It's the passion they bring to the subject matter which drives it into the culture of the business. You've got somebody there channelling it at all times.

As an industry, we should also spend time going around universities and schools to promote our industry, and tie in with university and apprenticeships schemes. If they can see some of the products we contribute to housebuilding, they're going to be impressed and maybe they'll want to be involved.

And of course, we're committed to working with our loyal customers to continue to develop longer stronger sustainable partnerships.



We can only be hopeful that with the recent freeze on interest rates and inflation reducing, at some point in the future new house building and home improvements will once again stimulate or arrest the current volume slide.

However, the next few months will only get more challenging before that improvement starts to ooze through.

Expert Panel Drylining Systems

(Part of Heavy Building Materials)



Gordon Parnell, Sales Director, British Gypsum, part of Saint-Gobain Interior Solutions, is BMBI's Expert for Drylining Systems.

We experienced lower sales volumes during Q3 compared to the same period last year as we continue to see construction activity weaken in two of the largest construction sectors: private new housing and private RMI.

Residential forecasts of further risk in relation to housing starts and completions remain a concern, given the chronic housing issues the UK faces, from the shortage of new homes to the requirement to continue to improve our aging housing stock.

While more interest rate rises are now looking less likely, longer-term forecasts of further market decline in 2024, albeit in low single digits, give cause for concern in the short term. Unlocking economic growth without clear Government policies or growth plans only leads to uncertainty for business, and this must be addressed by UK policy makers.

In these uncertain times, we remain committed to providing customers and construction partners with a 'golden thread' of product information to ensure that we support them with complete transparency. It's crucial that we do our utmost to help our customers build better.

We were delighted in Q3 to see our non-loadbearing metal stud plasterboard partition systems, including shaft wall, become one of the first products on the UK market to carry the Code for Construction Product Information (CCPI) mark. The CCPI was initiated by the Construction Product Association (CPA) as a direct result of Dame Judith Hackitt's findings in her review of Building Regulations and Fire Safety. It aims to provide an assurance to product users that the product information is clear, accurate, accessible, up-to-date, and unambiguous.

We continue to work proactively with the CCPI to reinforce our commitment to higher standards in building safety through higher standards in construction product information and product claims.

Overall, the industry is optimistic about the longer term, showing continued resilience in adversity. However, labour market regulation, the path to net zero, and decarbonisation plans are three key areas that require constant focus. It is also critical we position and underpin the crucial role the building materials sector can play in driving growth back into the economy.

While more interest rate rises are now looking less likely, longer-term forecasts of further market decline in 2024, albeit in low single digits, give cause for concern in the short term.

Expert Panel Mineral Wool Insulation

(Part of Heavy Building Materials)

Neil Hargreaves, Managing Director Knauf Insulation is BMBI's Expert for Mineral Wool Insulation.

Construction confidence has taken a battering of late, with geopolitical instability picking up even as interest rate rises have slowed. Despite this mixed picture, the market outlook for insulation remains positive. The urgent need to address rising energy costs and the climate crisis means demand for insulation is assured, even in the face of some retrenchment of green policies.

The amount of insulation merchants sell is likely to remain high, but that doesn't mean change isn't coming. The type of insulation that's sold, and the way customers engage with merchants, will be transformed as the industry adapts to new regulations. Chief among them the Building Safety Act. The Act is a major milestone in the push for higher safety standards in construction. And while its stricter provisions only apply to certain high-risk buildings for now, it's indicative of the direction of travel for the industry: a one-way journey to increased scrutiny and accountability. Woven into its heart is the golden thread – the essential digital record that will need to be created for every building. With that comes a much greater focus on product information and compliance.

Merchants will need to be ready to confidently advise their customers on compliant solutions and provide relevant and accurate product data to support that advice. All underpinned by robust record-keeping and up-to-date product information supplied by manufacturers.

More guidance on this is expected from government shortly, and for our part, we stand ready to review this as soon as it's published and share any insights with our customers.

In the meantime, it's prudent to prepare for this shift now, by collaborating closely with manufacturers, reviewing product portfolios, adopting enhanced data management strategies, and actively engaging with customers to help them navigate these new requirements. Those merchants who do this early are most likely to preserve their privileged position as trusted advisors.

Significant change is coming, and it will be most disruptive to those least prepared for it. When it comes to the golden thread, merchants will find that a stitch in time saves nine.

Merchants will need to be ready to confidently advise their customers on compliant solutions and provide relevant and accurate product data to support that advice.



KNAUFINSULATION

Expert Panel Cement & Aggregates

(Part of Heavy Building Materials)



Andrew Simpson, Packed Products Director Hanson Cement is BMBI's Expert for Cement & Aggregates.

It's a tough market for aggregates right now and this was reflected in Q3's subdued performance. Trading was much harder than expected and the seasonal uplift we would normally expect to see after the summer holidays didn't materialise. We are already seeing firms in the construction industry struggling to stay afloat – or worse still, going under.

The dismal outlook was echoed in the latest figures from the Mineral Products Association. Volume sales of ready mix concrete (-15.0%) and sand and gravel (-12.2%) fell sharply in Q3 – the largest decreases in these categories in over a decade. Mortar sales were also down -8.7%, however strong regional activity boosted asphalt (+1.6%) and crushed rock (0.3%) sales quarter on quarter.

Pressure on volume sales largely came from the slowdown in housebuilding activity and delays to big infrastructure projects. The cancellation of phase two of HS2 also came as a major blow. The government has pledged to fund other infrastructure projects, particularly in the north where its most needed, but we are concerned at the lack of detail – what projects and when?

The RMI market is contributing to struggling aggregate sales. Inflation remains high and the cost of living crisis hasn't gone away. There are still 'Haves' with money to spend but we are seeing this increasingly diverted away from home improvements and towards holidays and other little luxuries. After the sharp increase in property projects started during Covid, a lull afterwards was perhaps inevitable.

In better news, for us at least, we officially became Heidelberg Materials in October. It's the same products and same people, but our new branding brings Hanson under our global parent company's umbrella and better aligns us with the organisation's ambitions to be more sustainable.

Looking ahead, the outlook for 2024 is flat at best until at least H2, with steady, slow growth thereafter into 2025. With a general election coming next year, perhaps a change in the political environment is the positive impact we need to raise expectations.



It's a tough market for aggregates right now and this was reflected in Q3's subdued performance.

Trading was much harder than expected and the seasonal uplift we would normally expect to see after the summer holidays didn't materialise. We are already seeing firms in the construction industry struggling to stay afloat – or worse still, going under.

Expert Panel Fasteners and Fixings

Contents www.bmbi.co.uk info@bmbi.co.uk

(Part of Ironmongery)

Ian Doherty, Chief Executive of Hexstone, and the Owlett-Jaton brand, is BMBI's Expert for Fasteners & Fixings

As expected, the volume downturn seen in the second quarter has continued as the construction and RM&I sectors continue to be sluggish. Reduced manufacturing costs in the Far East, together with lower shipping costs, have provided the drivers for cost price reductions, though these have been somewhat offset by the weakness of sterling against the US dollar in which both shipping and Far East costs are paid. Overall, this has led to some price deflation, which, together with the volume decline, has led to noticeably lower sales values.

Following on from the EU's decision to tighten sanctions against the use of Russian steel, the UK has now also introduced a similar regime requiring importers to prove that the products they are importing do not contain any Russian steel, even if they were manufactured in another country. These new sanctions took effect from 30th September 2023 and were introduced with relatively short notice.

However, the UK has adopted more of a due diligence approach to the proof required, and HMRC, who are responsible for the enforcement of the sanctions, seem willing to accept a wider range of evidence that appropriate steps have been taken to ensure Russian steel is not being used. At the time of writing, we are now a couple of weeks into this new regime, it seems to have gone in with little or no disruption to supplies.

It also seems that the EU's stance on the required evidence is becoming more flexible, with individual customs authorities being given a degree of latitude on acceptable evidence. With Northern Ireland covered by the EU rather than the UK sanctions regime, this change has simplified movements to Northern Ireland and all indications are, that providing importers have undertaken appropriate due diligence, there should not be any supply difficulties caused by sanctions.

EU's stance on the required evidence is becoming more flexible, with individual customs authorities being given a degree of latitude on acceptable evidence.

It also seems the

Owlett-Jaton



Expert Panel Paint

(Part of Decorating)





Paul Edworthy, Commercial Lead: Builders Merchant Group; Dulux Trade is BMBI's Expert for Paint

At the end of Q3 the trade paint market stood at 1% growth year-on-year adjusted for working days. Despite fluctuating weather, the woodcare market has grown by 7% year-on-year (based on actualising research best estimates). Against a gloomy economic outlook, growth of these markets provides assurance of the continued value of paint and finishes to wider society.

The trade paint market correlates with movements in the housing market. The successive Bank Rate increases have muted housing market activity, resulting in fewer housing transactions, especially for new build properties. While this has led to reports of less paint being used in the new build sector, recovery has been good for the volume used in the existing housing market. Volume growth is strongest for private dwellings, but there are green shoots of recovery in the existing social housing stock.

Our market has historically benefited from the "improve not move" mindset of homeowners that manifests itself in times of housing market turbulence. This year has been no exception and it's likely to be an underlying driver of the growth in existing housing volumes.

Given Bank Rate forecasts, do not expect a drop until we are closer to 2025, and we are likely to see this trend continue, offering opportunities for the market to maintain volumes in the near future. Indeed, reports of workloads from professional decorators remain stable for the time being, adding to our expectations that the trade paint market volume will continue slightly ahead of 2022.

Sales to builders merchants are currently running 2% down year-to-date on last year (GfK Builders' Merchant Paint Report), indicating the potential for greater growth in the channel, as it currently lags the performance of the total market.

As we look towards Q4, and even Q1 of 2024, growth expectations for the trade paint market remain tempered by many of the current market drivers which are set to remain.

The trade paint market correlates with movements in the housing market.

The successive Bank Rate increases have muted housing market activity, resulting in fewer housing transactions, especially for new build properties.

Expert Panel Roof Windows

(Part of Timber & Joinery Products)





Jim Blanthorne Managing Director of Keylite Roof Windows is BMBI's Expert for Roof Windows.

Like all manufacturers in our sector, Keylite is feeling the effects of lower market demand. This is driven by low consumer confidence while relatively high interest rates and inflation levels cause many to put on hold their plans to move or improve. Quarter three therefore brought reduced activity levels which is unlikely to improve in the near term.

One upside of lower volumes is that our supply chains have now fully normalized, and availability of primary raw materials and sub-components is no longer a routine concern, with the exception of a new challenge regarding timber certification.

For the past decade, we have sourced FSC material, however most Polish forestry regions and mills have decided to terminate their FSC accreditation over frustration with new compliance requirements which have been perceived by some to be well beyond the scope of ensuring chain of custody.

Most mills have now secured PEFC certification instead which is equally well regarded and continues to ensure that the timber we use comes from responsibly managed sources. Accordingly, Keylite has also successfully obtained PEFC accreditation at all of our manufacturing and distribution locations and will, through necessity, transition from FSC to PEFC in cooperation with our customers during quarter four.

The second consequence of a downturn is that builders and merchants alike are looking for every opportunity to improve margin. The investments we have made in our people, product and processes in recent years has ensured that Keylite presents a very credible and good value alternative to other leading brands.

The latest building regulations require builders to evidence the insulation of junctions between a window and the roof. Keylite has taken responsibility for this, with our unique, integrated expanding thermal collar providing a simple installation process and ensuring compliance on site.

Our long history of fitting 'Innovation as Standard, at No Extra Cost', means more and more of the nation's house builders are choosing Keylite as their supplier for roof windows and loft ladders.

One upside of lower volumes is that our supply chains have now fully normalised, and availability of primary raw materials and subcomponents is no longer a routine concern, with the exception of a new challenge regarding timber certification.

Expert Panel Website & Product Data Management Solutions



Chris Fisher, Vice President of the EMEA lumber, building material and hardware (LBMH) division, at ECI Software Solutions is BMBI's Expert for Website & Product Data Management Solutions.

The 2023 edition of the LBM 100 survey by LBM Journal, demonstrated an impressive escalation in a conventionally conservative industry. Twenty twenty-two marked a significant milestone, with 40% of merchants embracing online sales compared to just over 30% the year prior, a jump of almost 10% in just one year. And 27.4% of these online transactions were for in-branch pickups, in a growing marriage between digital convenience and brick and mortar interactions.

Technology implementation is becoming commonplace in other areas. The 2023 Construction Supply 150 report by Webb Analytics underlined that despite these industries setting aside just 1% of revenue for technological advancements, their adaptation is evident. Over two-thirds of CS150 merchants currently offer clients online access to their purchasing history and bills, with an additional quarter intending to add this feature. Over half already offer online bill payments, with 30% more planning to roll that out.

Volatile supply chains and inconsistent pricing (familiar to those in the building sector) continue to impede swift ecommerce adaptation. But technology is fulfilling its promise, improving the speed, experience and efficiency in customer service that frees valuable time to focus on external challenges, an increased sophistication in customer categorising, and the promise of growth in ecommerce and sales. Next are real-time delivery notifications and live visibility of price, stock and delivery options. These features foster transparency and predictability; values crucial to trades who depend on merchants completely.

Artificial Intelligence (AI) is also shaping the future as an ally to merchants. AI demonstrates potential for understanding customer history and pricing algorithms; even predicting external disturbances (like strikes or forest fires) that impact pricing. AI is poised to play an even greater role in customer-facing interactions, promoting superior customer experiences and bolstering business efficacy. AI allows businesses to capitalise on vast amounts of data to provide personalised customer experiences. AI systems can perform real-time analyses of customer behaviour patterns, facilitating a nuanced and proactive approach to meeting customer needs. Embracing ecommerce and evolving technologies looks set to be a transformative move that will not only create a boom in business but also cater to evolving customer expectations.

Volatile supply chains and inconsistent pricing (familiar to those in the building sector) continue to impede swift ecommerce adaptation.

But technology is fulfilling its promise.

Expert Panel Plumbing & Drainage





Charles Burns, Divisional Director at Brett Martin is BMBI's Expert for Plumbing & Drainage.

The third quarter of 2023 has continued in the same theme set by the first two quarters of the year, with the typically busy months quiet and the reverse for typical holiday months. July and August were busier than we expected but we saw a falloff in September which has continued into Q4.

Recent NHBC data highlighting a 57% drop in Q3 private registrations is worrying and recent announcements from the Bank of England indicate that interest rates will be held high for a longer period than planned to break inflation. Brett Martin products are typically used early in the build cycle and we are now seeing both the Tier 2 and Tier 3 house builders slowing down new site openings faster than expected.

The prospect of a general election in 2024 will ensure continued indecision from government, inevitably delaying economic recovery and particularly its negative effect on the construction sector. The Money Market's reading of the recent Autumn announcement will be for interest rates to remain at the current level for the medium term, again, delaying any recovery to the construction market.

As a privately owned business Brett Martin takes long term investment decisions helping to position the business for the inevitable upturn in construction. Historically significant long-term investments in renewables, including an on-site 100 meter, 2.3MWp Wind turbine and a 6.42MWp Solar Farm will ensure the company maintains its competitiveness into the 2030's and beyond. Looking ahead for growth, we have recently embarked on a major increase in productive capacity. This will ensure we are ready to meet the demands from our customer base when the underlaying demand for UK housing is reignited by a softening of the current economic trends.

While the current weakening market brings pressure to merchants and manufacturers alike, Brett Martin continues to invest in the resources to enhance service to our growing merchant base, enabling them to deliver a superior package to the construction trade.

Given the multiple forecasts for a flat market in 2024 we must plan appropriately and look forward to some light at the end of the tunnel toward the end of 2024.

The prospect of a general election in 2024 will ensure continued indecision from government, inevitably delaying economic recovery and particularly its negative effect on the construction sector.

Expert Panel **Heating & Cooling**





Matt Williams, Managing Director Polypipe Building Products is BMBI's Expert for Heating & Cooling

With the house building market in a particularly difficult position, performance in Q3 has been challenging for its suppliers, with volumes relatively flat. Consumer confidence improved throughout Q3 but in the medium-term housing supply, held back particularly by planning approvals, is a far bigger problem than reduced housing demand caused by economic conditions.

The planning system has been described as "the worst it has ever been" by those who have worked in and around it for decades. Getting new housing plans approved is more difficult than ever, at a time when the UK needs new housing and the economic stimulus from it so desperately.

It's impossible to overestimate the effect of climate change on the housebuilding industry, but for us at Genuit, climate is both an opportunity and a risk. Brought on by climate change, increasingly heavy rainfall and colder winters affect demand for plastic drainage products, storm and flood management, and heating systems for domestic properties requiring repair, maintenance or improvement. Similarly, increasingly hotter summers present opportunities for irrigation systems and cooling solutions, a market the UK has traditionally not needed to think much about.

Short term however, increasingly extreme weather impacts the housing supply chain. Heavy rainfall with localised flooding, or extremely cold temperatures which freeze the ground solid often bring housing construction to an immediate halt as groundworks cannot continue. That then delays demand for first and second-fix products: first fix being products used before the walls are plastered, and second fix the visible fittings and products such as flooring and tiling.

The future of housing supply in the UK must be focused on sustainable living. That's a requirement and a duty on us all to protect the planet. It's already causing us to fundamentally change the way we think about building and improving housing from a carbon usage and content perspective. The additional challenge of the journey to net zero is to remember that the environment we're aiming to protect is itself changing. The UK will continue to get more extreme weather, and our housing supply must flex to accommodate it to ensure we're providing housing which is fit for the future.



It's already causing us to fundamentally change the way we think about building and improving housing from a carbon usage and content perspective.

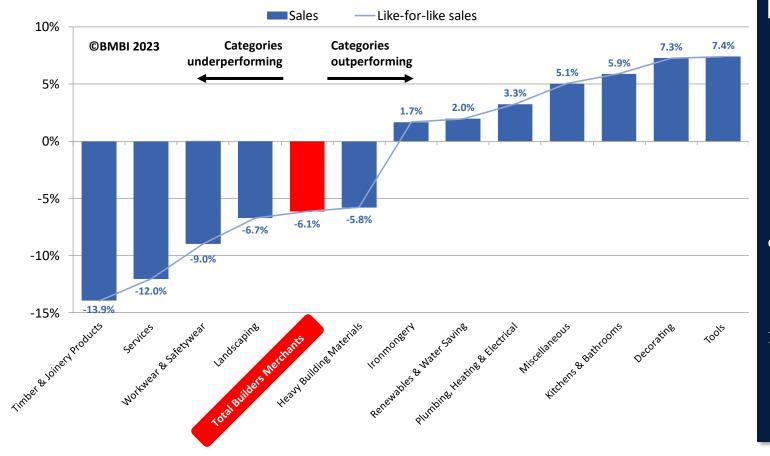
Monthly: This year v last year September 2023 sales and like-for-like sales

September 2023 sales and like-lor-like sa

There was no difference in trading days (21). Like-for-like sales take trading day differences into account.



September 2023 v September 2022



Seven smaller categories sold more, including Tools (+7.4%), Decorating (+7.3%), Kitchens & Bathrooms (+5.9%), Plumbing, Heating & Electrical (+3.3%) and Ironmongery (+1.7%).

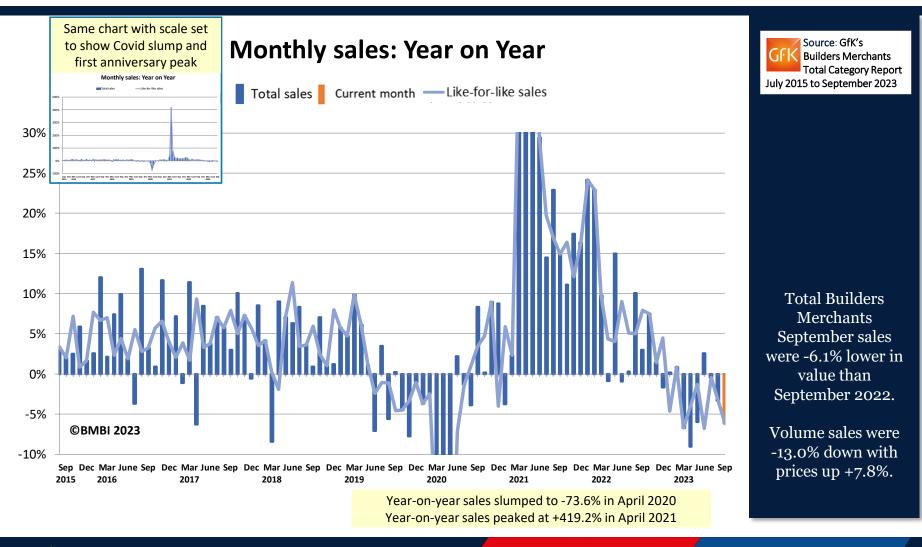
Source: GfK's

GFK Builders Merchants Total Category Report July 2015 to September 2023

Monthly: Year on Year September 2023 sales and like-for-like sales

There was no difference in trading days (21). Like-for-like sales take trading day differences into account.



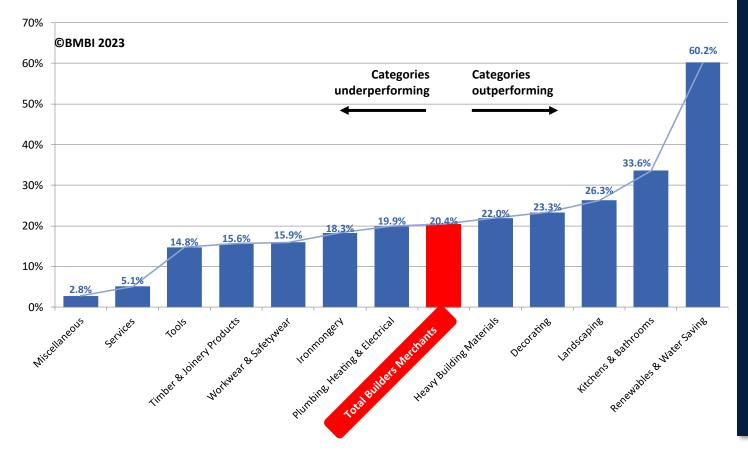


Monthly: 2023 v 2019 September 2023 sales

There was no difference in trading days (21). Like-for-like sales take trading day differences into account.



4-year comparison: September 2023 v September 2019



GFK Source: GfK's Builders Merchants Total Category Report July 2015 to September 2023

Total Builders Merchants in September sales were +20.4% ahead of September 2019.

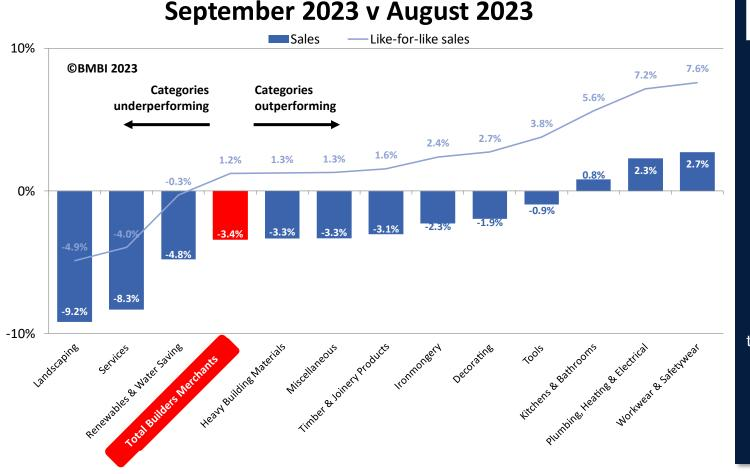
But volume was -17.0% down with prices up +45.1%.

Monthly: This month v last month

September 2023 sales and like-for-like sales

Builders Merchant Building Index

21 trading days this month v 22 trading days the previous month. Like-for-like sales take trading day differences into account.



GFK Builders Merchants Total Category Report July 2015 to September 2023

Source: GfK's

Total Merchants sales were -3.4% lower in September than in August 2023.

Volume sales were down -2.7% and prices down -0.7%.

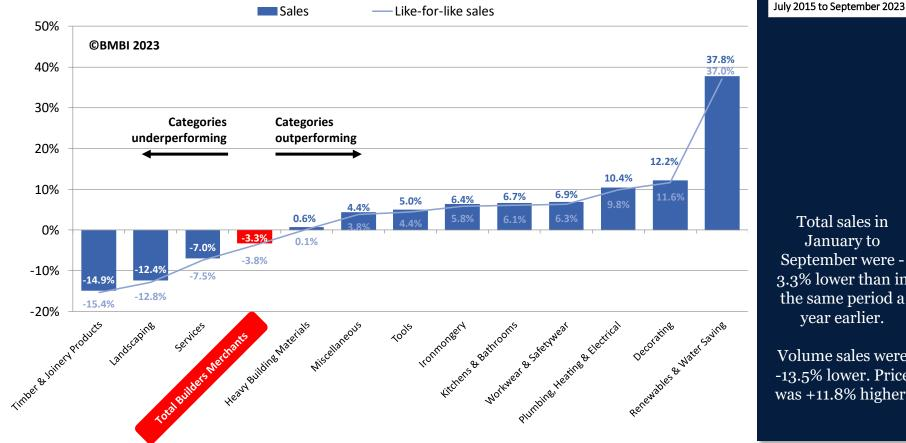
Year to date: 2023 v 2022

Last nine months sales and like-for-like sales

188 trading days this year v 187 trading days last year. Like-for-like sales take trading day differences into account.



Year to date: Jan 23 to Sep 23 v Jan 22 v Sep 22



January to September were -3.3% lower than in the same period a year earlier.

Total sales in

Source: GfK's

Builders Merchants Total Category Report

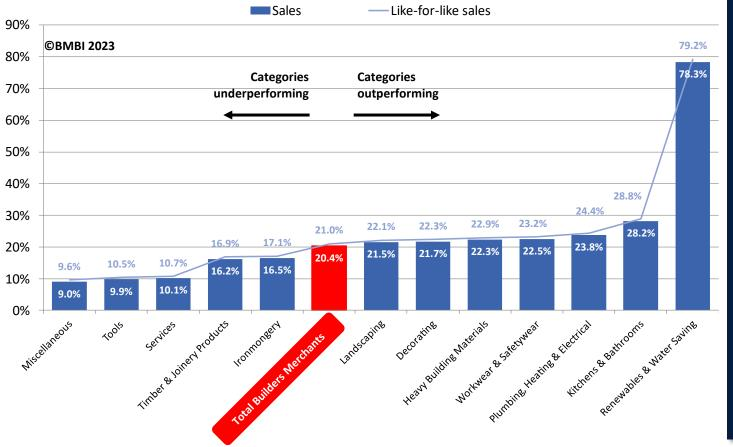
Volume sales were -13.5% lower. Price was +11.8% higher.

Year to date: v 2019 Last 9 months sales and like-for-like sales

188 trading days this year v 189 trading days in 2019. Like-for-like sales take trading day differences into account.



Year to date: Jan 23 to Sep 23 v Jan 19 to Sep 19



GFK Builders Merchants Total Category Report July 2015 to September 2023

Total Merchants sales January to September were +20.4% up on the same period in 2019.

Volume sales were -16.1% lower while price was up +43.4%.

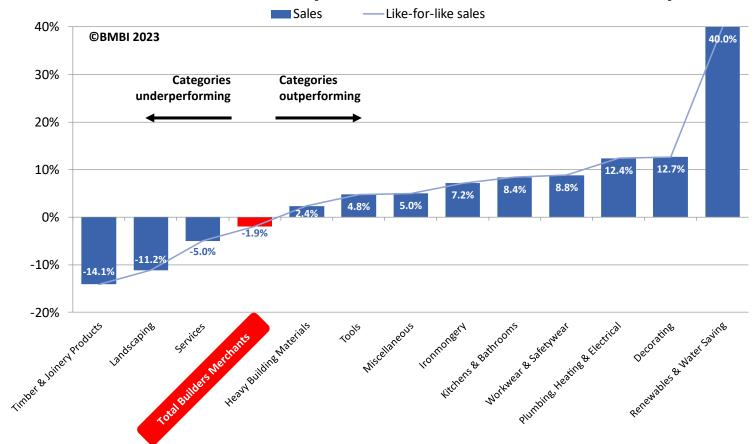
Last 12 Months: Year on Year

Sales and like-for-like sales

There was no difference in trading days (247). Like-for-like sales take trading day differences into account.



12 months Oct 22 to Sep 23 v 12 months Oct 21 to Sep 22



Source: GfK's Builders Merchants Total Category Report July 2015 to September 2023

Total Merchants sales in October to September were -1.9% down on the same period last year.

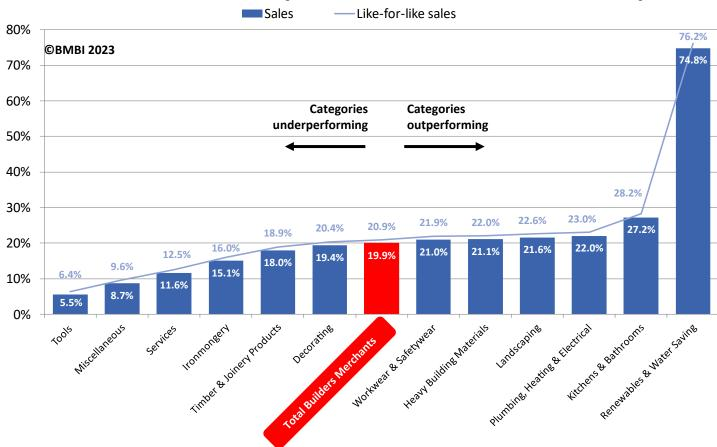
Volume sales were -13.0% lower, price was +12.8% higher.

Last 12 Months: 2023 v 2019

Sales and like-for-like sales

247 trading days this period v 249 trading days in 2019. Like-for-like sales take trading day differences into account.

12 months Oct 22 to Sep 23 v 12 months Oct 18 to Sep 19



Source: GFK's Builders Merchants Total Category Report July 2015 to September 2023

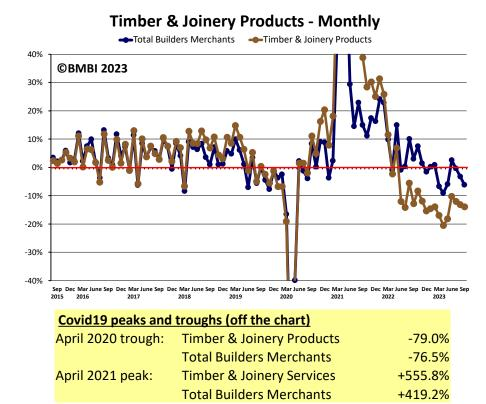
Builders Merchant

Building Index

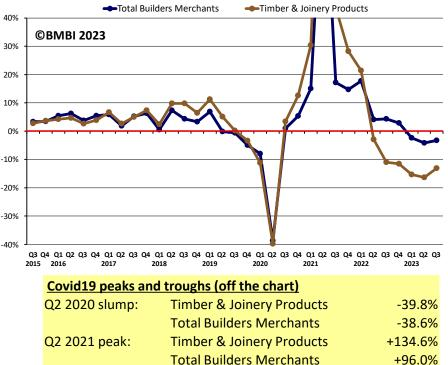
Total Merchants sales in October to September were +19.9% ahead of the same period in 2019.

With two less trading days this year, likefor-like sales were +20.9% higher.



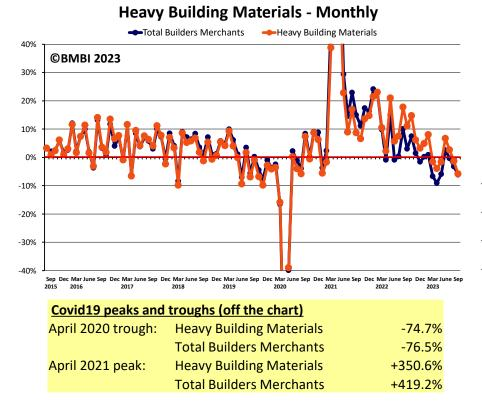


Timber & Joinery Products - Quarterly

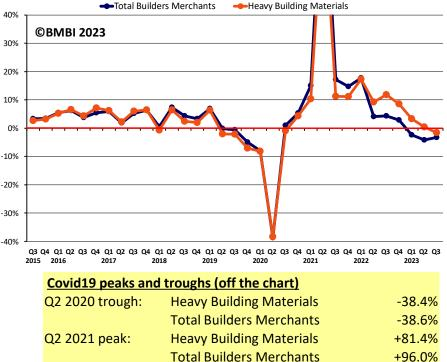








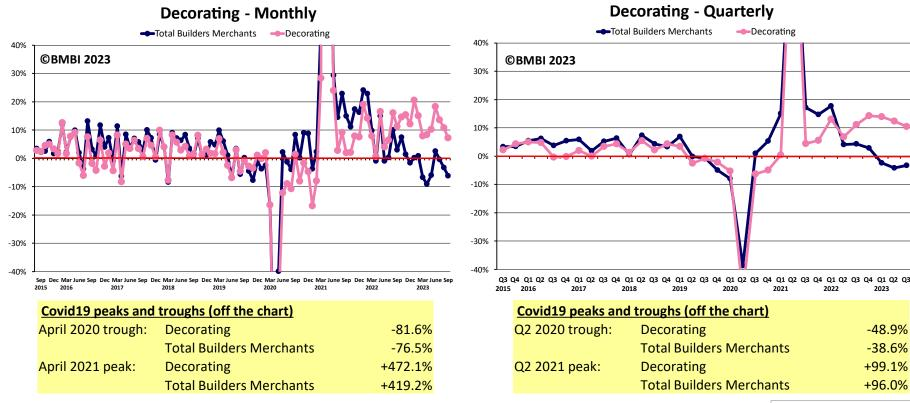
Heavy Building Materials - Quarterly





Contents www.bmbi.co.uk info@bmbi.co.uk @theBMBI

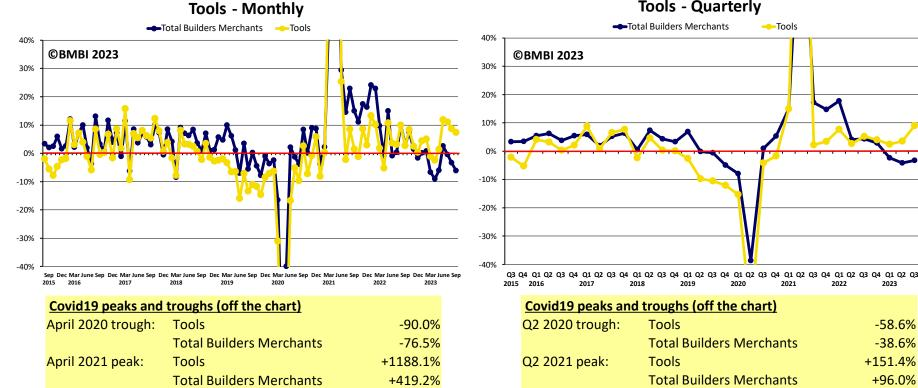




GFK Source: GfK's Builders Merchants Total Category Report July 2015 to September 2023

Contents www.bmbi.co.uk info@bmbi.co.uk @theBMBI



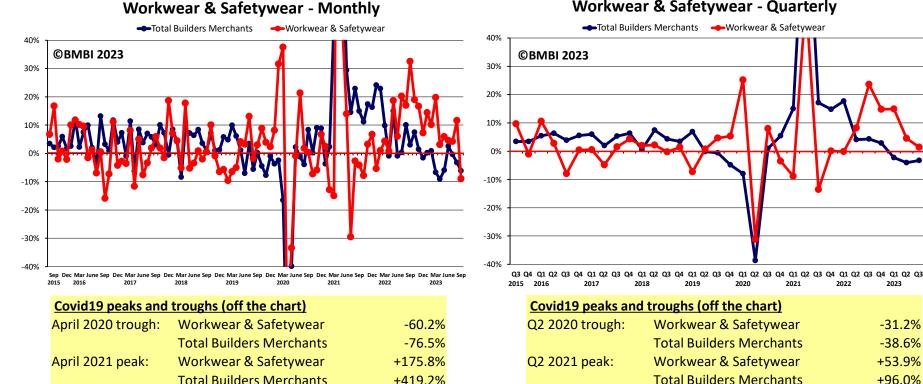


Tools - Quarterly



Contents www.bmbi.co.uk info@bmbi.co.uk @theBMBI





Workwear & Safetywear - Quarterly



2022

2023

-31.2%

-38.6%

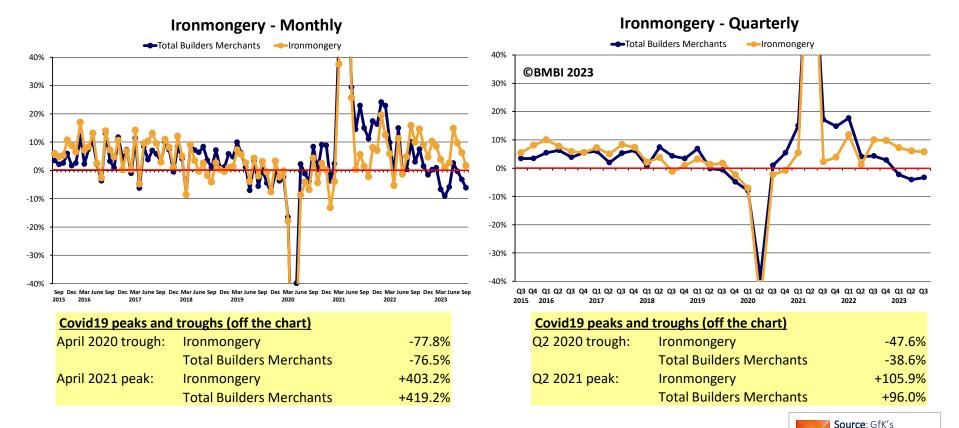
+53.9%

+96.0%

Contents www.bmbi.co.uk info@bmbi.co.uk @theBMBI 2021

Contents www.bmbi.co.uk info@bmbi.co.uk

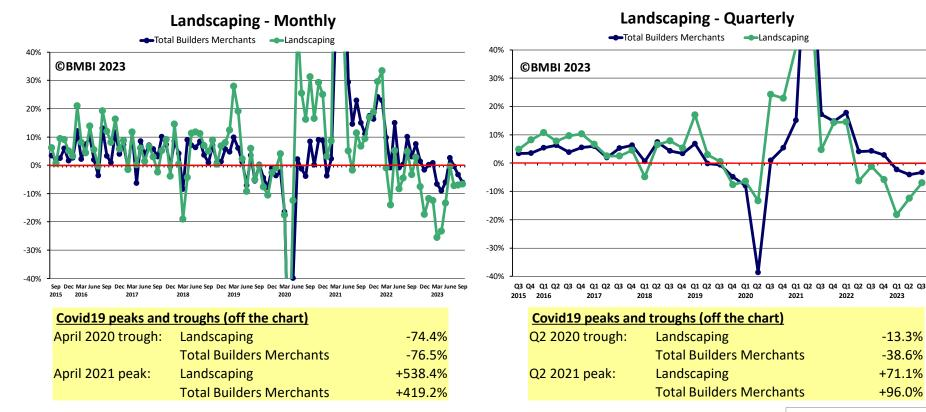




@theBMBI

GFK Builders Merchants Total Category Report July 2015 to September 2023

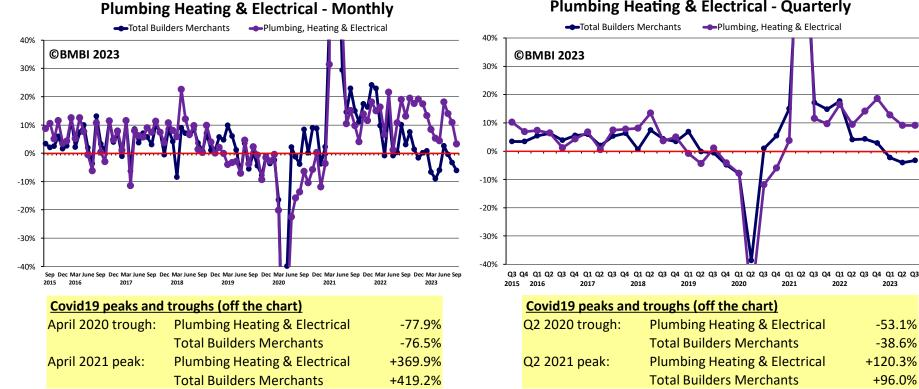




Source: GfK's Builders Merchants Total Category Report July 2015 to September 2023

Contents <u>www.bmbi.co.uk</u> info@bmbi.co.uk @theBMBI



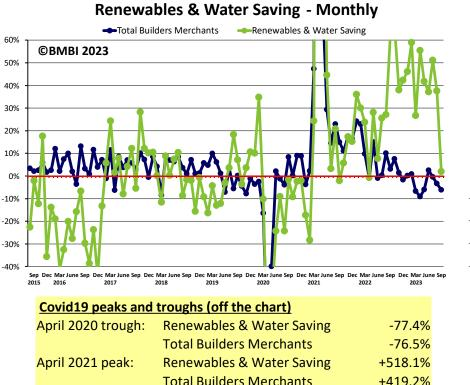


Plumbing Heating & Electrical - Quarterly

Source: GfK's **Builders Merchants Total Category Report** July 2015 to September 2023

Monthly and Quarterly Year-on-year Builders Merchant

September 2023 and Q3 2023



Renewables & Water Saving - Quarterly Total Builders Merchants Renewables & Water Saving 60% ©BMBI 2023 50% 40% 30% 20% 10% 0% -10% -20% -30% -40% Q3 Q4 Q1 Q2 Q3 2015 2016 2017 2018 2019 2020 2021 2022 2023 Covid19 peaks and troughs (off the chart) Q2 2020 trough: **Renewables & Water Saving** -52.6% **Total Builders Merchants** -38.6% Q2 2021 peak: **Renewables & Water Saving** +145.0% **Total Builders Merchants** +96.0%

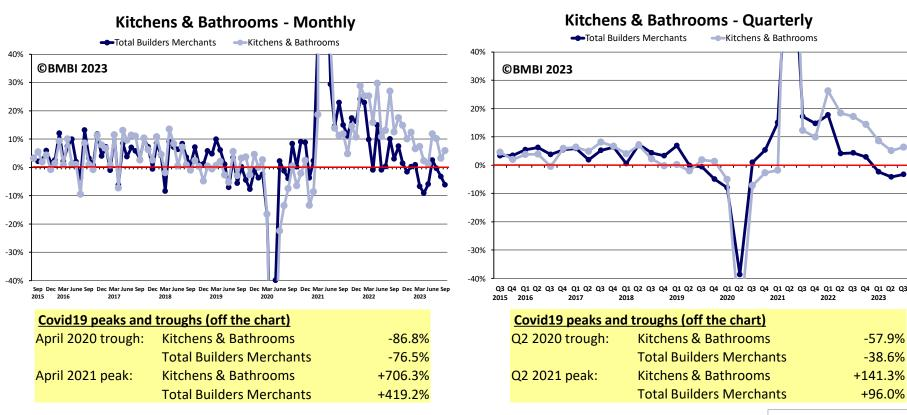
Building Index



Contents www.bmbi.co.uk info@bmbi.co.uk @theBMBI

Monthly and Quarterly Year-on-year Builders Merchant

September 2023 and Q3 2023

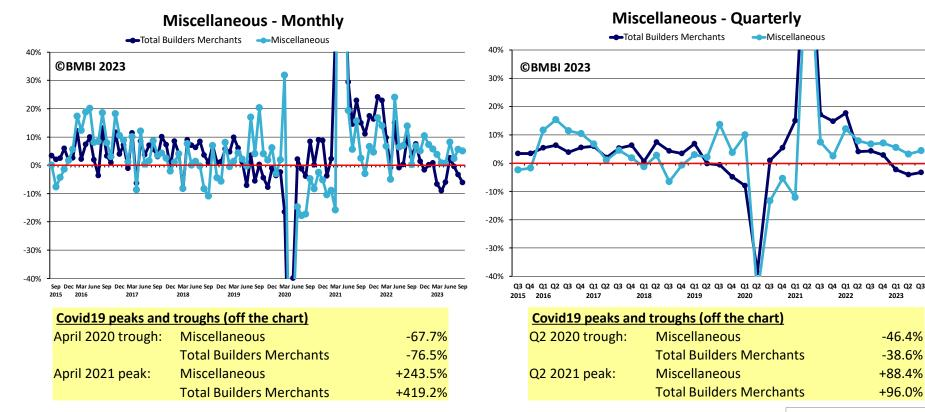


GFK Source: GfK's Builders Merchants Total Category Report July 2015 to September 2023

Contents www.bmbi.co.uk info@bmbi.co.uk @theBMBI

Building Index





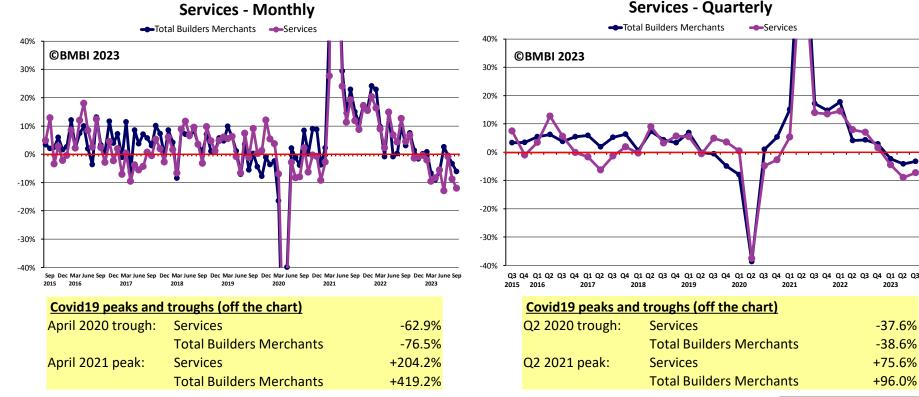
Source: GfK's Builders Merchants Total Category Report July 2015 to September 2023



Monthly and Quarterly Year-on-year

September 2023 and Q3 2023

Builders Merchant Building Index



Source: GfK's **Builders Merchants Total Category Report** July 2015 to September 2023

2023



Monthly: Index and Categories September 2022* – September 2023

Indexed on July 2014 – June 2015



*Click the web link below to see the complete series of indices from July 2015.

Source: GfK's Builders Merchants Total Category Report July 2015 to September 2023

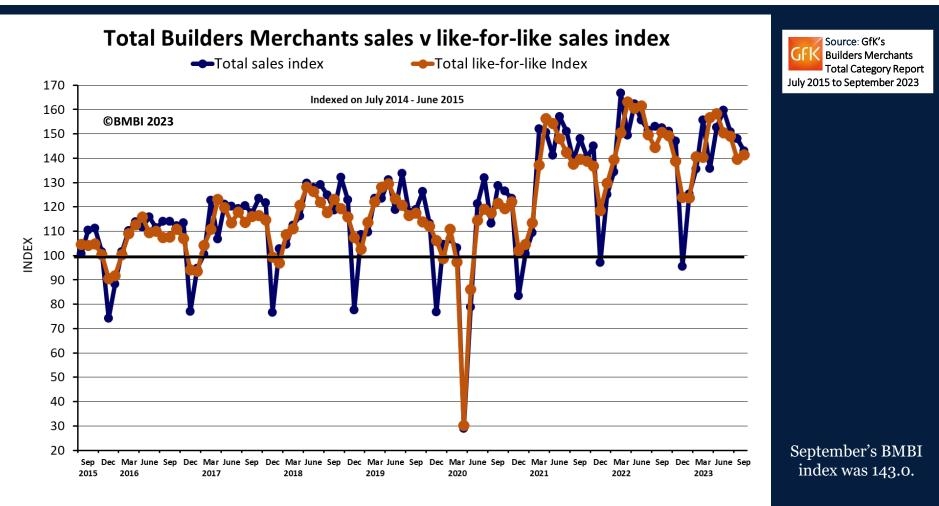
Builders Merchant

Building Index

Monthly: Index Sales and like-for-like sales index

There was no difference in trading days in the Index base period (21). Like-for-like sales take trading day differences into account.





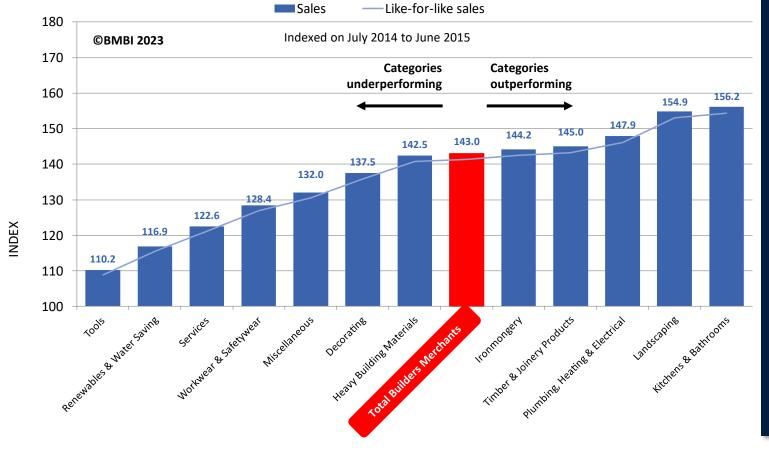
Monthly: Index and Categories

September 2023 sales and like-for-like sales index

There was no difference in trading days in the Index base period (21). Like-for-like sales take trading day differences into account.



GFK Builders Merchants Total Category Report July 2015 to September 2023



September 2023 Index

All categories exceeded 100, with Kitchens & Bathrooms (156.2) indexing the most followed by Landscaping (154.9) and Plumbing, Heating & Electrical (147.9).

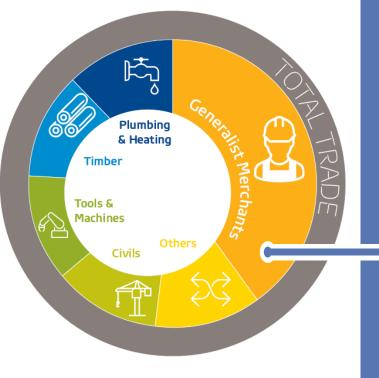
Trading Days



Month Index:												Quarte Index:	-			Half Ye	ear	Full Year
2021												2021				2021		2021
Jan	Feb	Mar	Apr	May	Jun	Jul	Aug	Sep	Oct	Nov	Dec	Q1	Q2	Q3	Q4	H1	H2	249
20	20	23	20	19	22	22	21	22	21	22	17	63	61	65	60	124	125	249
2022												2022				2022		2022
Jan	Feb	Mar	Apr	May	Jun	Jul	Aug	Sep	Oct	Nov	Dec	Q1	Q2	Q3	Q4	H1	H2	246
20	20	23	19	21	20	21	22	21	21	22	16	63	60	64	59	123	123	240
2023												2023				2023		2023
Jan	Feb	Mar	Apr	May	Jun	Jul	Aug	Sep	Oct	Nov	Dec	Q1	Q2	Q3	Q4	H1	H2	
21	20	23	18	20	22	21	22	21				64	60	64		124		



GfK's Definition of Builders Merchant Panel



Generalist Builders Merchants definition:

- Builders Merchants handle an extended range of building materials and components (e.g. doors, windows, interior furnishing materials, insulation materials, tiles, cement, mortar, adhesives, sealants, nails, hardware products, pipes, ironware, paint) and generate their turnover with professional end users. Only multiple merchants are considered; they are defined as having more than 3 outlets or a turnover of greater than £3m p.a.
- This excludes branches that generate all their sales from specialized areas such as Civils, Tiles and Tools. Estimated coverage of this channel sits at 82%.

Examples include:

Timber & Builders Merchants







GfK Insights Methodology



GfK collect live sales-out data from our panel of merchant partners.

We add value to that data through the application of each sold product's unique technical features. We compare like-for-like products and categories from like-for-like merchants and aggregate this within our reports.

Our international methodology is based on robust scientific principles and delivers continuous, reliable information that can be applied to your business requirements.

GfK's Product Categories Reports cover category headline values & in-depth, brand-level insights

Headline values available

Timber & Joinery Products

Timber Sheet Materials Cladding Flooring & Flooring Accessories Mouldings Stairs & Stairparts Window & Frames Doors/Door Frames

Heavy Building Materials

Bricks Blocks & Damp Proofing Drainage/Civils/Guttering Lintels Cement/Aggregate/Cement Accs Concrete Mix/Products Plasters Plasterboards and Accessories Roofing Products Insulation Cement Mixers/Mixing Buckets Products Builders Metalwork Other Heavy Building Equipment/Material

Decorating

Paint/Woodcare Paint Brushes Rollers & Pads Adhesives/Sealants/Fillers Tiles And Tiling Accessories Decoration Preparation & Decorating Sundries Wall Coverings

Tools

Hand Tools Power Tools Power Tool Accessories Ladders & Access Equipment

Workwear And Safetywear

Clothing Safety Equipment

Ironmongery

Fixings And Fastenings Security Other Ironmongery

Landscaping

Garden Walling/Paving Driveways/Block Paving/Kerbs Decorative Aggregates Fencing And Gates Decking Other Gardening Equipment

Plumbing Heating & Electrical

Plumbing Equipment Boilers Tanks & Accessories Heating Equipment/Water Heaters/Temperature Control/Air Treatment Radiators And Accessories Electrical Equipment Lighting And Light Bulbs

Renewables And Water Management

Water Saving Renewables & Ventilation

Kitchens & Bathrooms

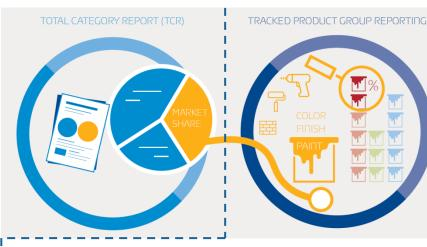
Bathroom (Including Showering) Fitted Kitchens Major Appliances

Miscellaneous

Cleaning/Domestic/Personal Automotive Glass Other Furniture & Shelving Other Misc

0...

Services Toolhire / Hire Services Other Services



In-depth product group reporting

Monthly sales values, volumes, pricing analysis & distribution facts available by brand and key product features.

For insights on your product group please contact Emile van der Ryst at GfK <u>emile.van-der-ryst@gfk.com</u>

Available categories:

Heavyside

Bricks Insulation

Lightside

Emulsion Paints (incl. Masonry & Base) Trim Paints Primers/Undercoats Woodcare Adhesives Sealants Fillers/PU Foam Tile Fixing (Adhesives/Grout)





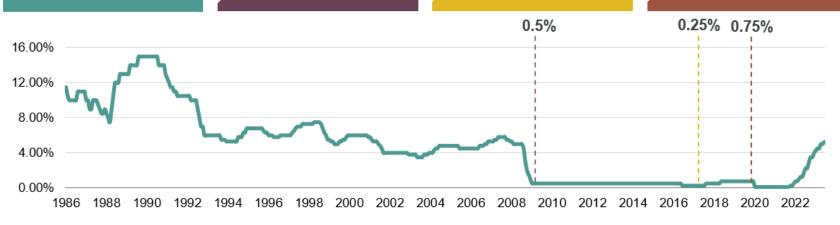
Bank interest rates Set monthly by the MPC (Monetary Policy Committee)

 The base rate of interest is one of the tools used by the Bank of England to target price stability. Since 1997, when the Bank's Monetary Policy Committee gained autonomy, the rate has been between 7.5% and 0.25%. The economic crisis caused the Bank to drop rates to 0.5%, as the inflation pressure was considered less important than the stability of the economy.

 The further reduction in August 2016 was designed to further promote growth and

achieve the Bank's 2% inflation target.

 At its meeting on 4 August 2016, the Bank of England reduced the base rate from the previous historic low of 0.5% to a record-breaking 0.25%. The MPC voted by a majority of 6-3 to increase Bank Rate by 0.25 percentage points, to 5.25%. Two members preferred to increase Bank Rate by 0.5 percentage points, to 5.5%, and one member preferred to maintain Bank Rate at 5%.



Source: Bank of England

© GfK Consumer Confidence Barometer | September 2023

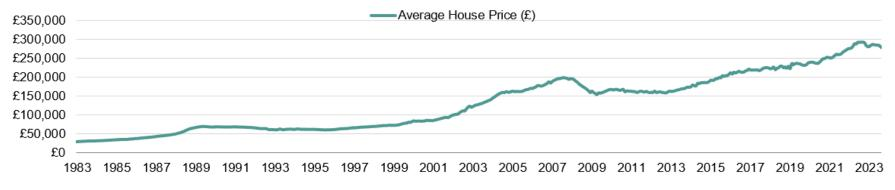


Standardised average house prices

2016	£222,190	+7%
2017	£225,032	+1%
2018	£229,729	+2%
2019	£238,963	+4%
2020	£244,112	+2%
2021	£262,454	+8%
2022	£287,330	+9%

UK house prices fell again in August, with the monthly drop of -1.9% the steepest since last November, following a period of relative stability. The average home now costs £279,569, down by around £5,000 since July, and back to the level seen at the start of last year.

- At the end of August 2023, the average house price in the UK decreased to £279,569 from £285,044 in July 2023.
- House prices in August 2023 were 4.6% lower than in the same month a year earlier.



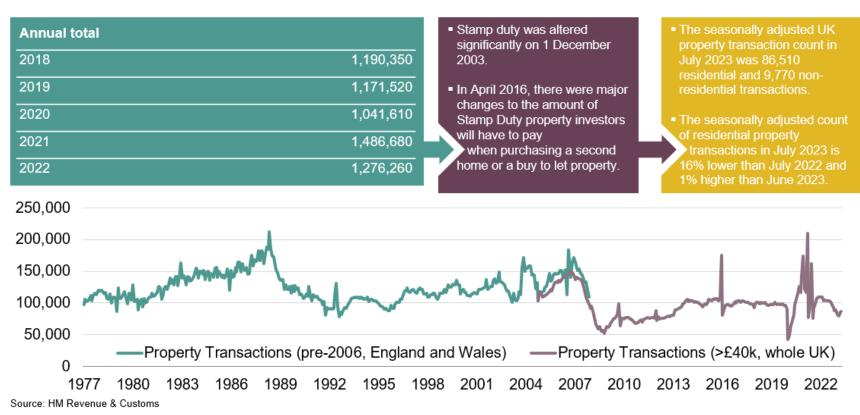
Source: Halifax House Price Index

© GfK Consumer Confidence Barometer | September 2023

Property transactions

Monthly transactions, residential, seasonally adjusted



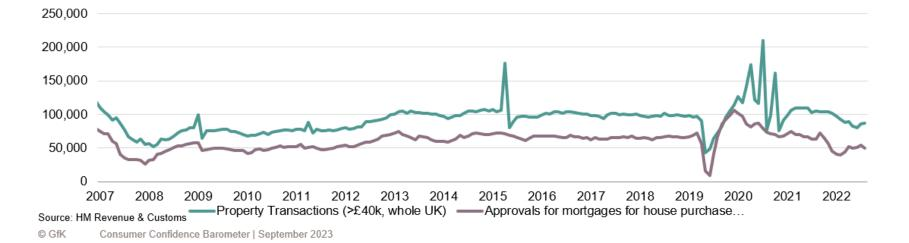


© GfK Consumer Confidence Barometer | September 2023

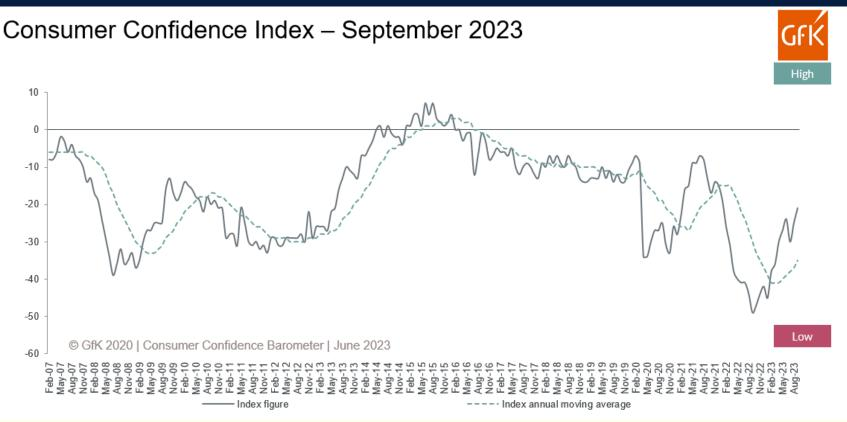
Mortgage approvals and property transactions Monthly residential transactions and mortgage approvals (seasonally adjusted)



 Mortgage approvals for house purchase refers to the firm offers of lenders to advance credit secured on specific dwellings to their customers. Following year-on-year decreases in April and May 2020 of around 50% caused by the coronavirus pandemic, non-seasonally adjusted UK residential transactions gradually increased, before peaking in March, June and September 2021. The number of loan approvals for house purchase in the United Kingdom fell to 49,444 in July 2023 - this represents a 9.5% decrease from June 2023.



Contents <u>www.bmbi.co.uk</u> info@bmbi.co.uk <u>@theBMBI</u>



Joe Staton, Client Strategy Director, GfK says: Against the backdrop of falling inflation figures, growth in wages and high interest rates, UK consumer confidence rose this month to -21, the best recorded showing since January 2022. With less than 100 shopping days to Christmas, the four-point boost to the major purchase measure might offer some hope to retailers, who know all too well that many people face financial pressure in the run-up to this year's festive season. While September's improved headline score is good news, it's important to note many households are still struggling with the cost-of-living crisis and that economic conditions are tough. The reality is that consumer confidence remains suppressed, and the financial mood of the nation is still negative.

"building **excellence** in materials supply"



"building **excellence** in materials supply"

BMF (Builders Merchant Federation) Forecast Report



BMF Forecast Report Winter 2023 edition



Builders Merchants Industry Forecast Report

The latest forecast report of the BMF's Builders Merchants Industry Forecast, covering Winter 2023 onwards, is set to be released in the coming weeks.

While Builders Merchants Building Index (BMBI) data, which is provided by GfK and is based on actual sales category performance, has enabled users to see which products and regions are currently growing, the forecast report takes this one stage further to meet the industry's need for accurate forecasting.

The BMF forecast model incorporates several lead indicators to signal future events that will impact our markets.

Using BMBI data coupled with advanced modelling techniques the BMF has developed a channel-specific forecasting model to show what is likely to happen in the next 12 months, making it possible for merchants and suppliers to forecast their customers' requirements more accurately.

The report is updated on a quarterly basis, with the Winter 2023 edition set to be released soon. The forecast report and its previous editions can be downloaded by BMF members free of charge – once logged in – here.

Non-members can purchase the report by contacting Thomas Lowe on 024 7685 4994 or email: <u>thomas.lowe@bmf.org.uk</u>



Building the Industry & Building Brands from Knowledge





GfK Powerful, accurate, continuous insights **MRA** Experienced industry experts BMF The voice of the industry



Contact us For further information







Emile van der Ryst Senior Client Insight Manager - Trade Emile.van-der-ryst@gfk.com +44 (0) 20 7890 9615



"building **excellence** in materials supply"



Thomas Lowe
Industry Analyst / Economist
thomas.lowe@bmf.org.uk

+44 (0) 24 7685 4994





Mike Rigby CEO – MRA Research mike@mra-research.co.uk +44 (0) 1453 521621