



**Monthly Report for July 2016** 

# Building the Industry & Building Brands from Knowledge





### Introduction

#### John Newcomb, Managing Director BMF



This Builders Merchant Building Index (BMBI) report combines data from GfK's ground-breaking Builders Merchants Panel, which analyses data from over 80% of generalist builders' merchants' sales throughout Great Britain.

Trend data in the BMBI is indexed on the 12 month period July 2014 to June 2015. The monthly series tracks what is happening in the market month by month and includes an in-depth review every quarter. This trend series gives our industry access to far more accurate and comprehensive data than that available to other construction sectors.

Data from GfK's Builders Merchants Panel is setting a new standard to give us a reliable market picture. Unlike data from sources based on estimates, or sales from suppliers into the supply chain, this up-to-date data is based on actual sales out from merchants to builders and other trades.

Measuring the level of RMI work in the economy is hugely important to everyone including Government. Yet until now there has not been any decent measure of RMI, or even an approximation of it. The Builders Merchants Panel provides a reliable measure on a national scale.

We recognise the importance of sharing this data. In this spirit, MRA Marketing produces the Builders Merchant Building Index to communicate to the wider market as the voice of the industry as well as the voice of individual Expert Brands. We now have nine Expert Brands: Crystal Direct, Keylite Roof Windows, Timbmet, Alumasc Water Management Solutions, Hanson Cement, IKO plc, Keystone Lintels, Knauf Insulation and Encon insulation providing valuable commentary on market trends and influences.

GfK insights go deeper than the category sectors contained in this document. They can trace product group performance and track features that are relevant to you. GfK can also produce robust like-for-like market comparability tailored to the requirements of an individual business. As more merchants join in to submit their monthly sales-out data the quality of this information can only become more extensive and rigorous. Merchants or Suppliers who are interested in getting involved should contact Ricky Coombes at <a href="mailto:Ricky.Coombes@gfk.com">Ricky.Coombes@gfk.com</a>

The BMBI website enables you to compare Landscaping with Heavy Building Materials, or Kitchens with Timber on our interactive charts. Download the latest report, read the news or search through comments or blogs at www.bmbi.co.uk. Follow us and the Experts @theBMBI.

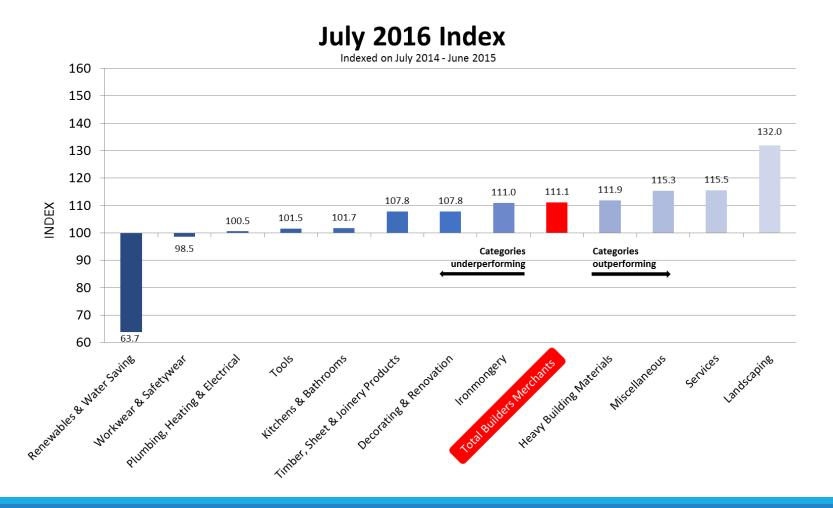
### Monthly: Index and Categories

July 2015 – July 2016 (Indexed on monthly average, July 2014 – June 2015)

VALUE EX VAT £	Index	Jul 15	Aug 15	Sep 15	Oct 15	Nov 15	Dec 15	Jan 16	Feb 16	Mar 16	Apr 16	May 16	Jun 16	Jul 16
Total Builders Merchants	100	115.4	100.5	110.3	110.9	101.3	74.0	88.2	101.3	110.0	113.6	111.4	115.7	111.1
Timber, Sheet & Joinery Products	100	113.8	100.4	110.6	112.1	102.9	74.7	91.3	101.6	107.1	108.9	106.0	112.1	107.8
Heavy Building Materials	100	115.6	100.3	110.8	111.1	100.2	72.2	87.1	100.8	110.1	114.3	111.7	116.2	111.9
Decorating & Renovation	100	114.8	104.6	111.9	112.7	103.2	78.4	90.9	101.3	106.6	107.5	105.4	108.1	107.8
Tools	100	107.9	94.4	105.1	105.7	103.7	75.9	89.6	99.7	104.1	106.9	99.8	104.0	101.5
Workwear & Safetywear	100	105.9	98.0	120.1	119.4	119.6	75.7	112.6	106.5	105.5	96.3	96.5	107.6	98.5
Ironmongery	100	114.1	101.5	111.7	112.3	108.1	84.3	100.5	108.9	113.0	112.8	110.9	112.8	111.0
Landscaping	100	132.4	108.4	107.0	101.7	83.2	59.0	65.2	88.9	115.7	137.7	144.2	144.7	132.0
Plumbing, Heating & Electrical	100	107.3	93.6	111.4	119.1	118.3	89.6	106.3	114.6	115.2	110.8	101.4	103.3	100.5
Renewables & Water Saving	100	75.7	67.7	104.0	99.6	95.9	76.0	78.1	71.8	72.5	67.1	64.8	75.5	63.7
Kitchens & Bathrooms	100	112.4	97.0	110.3	109.6	108.6	77.5	91.6	109.0	110.5	106.7	98.0	107.6	101.7
Miscellaneous	100	106.3	96.6	107.1	110.1	103.3	83.7	104.0	107.4	112.9	113.1	107.4	113.3	115.3
Services	100	112.7	102.5	108.4	111.4	102.4	83.1	86.2	102.3	114.6	111.3	116.7	116.1	115.5

### Monthly: Index and Categories

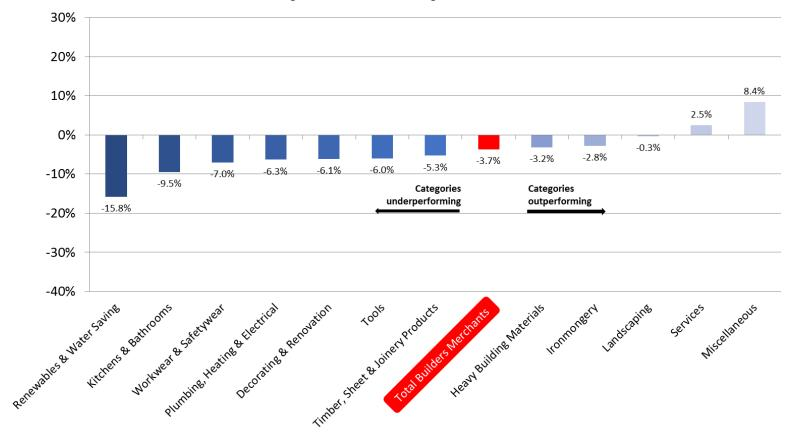
**July 2016** 



### Monthly: this year v last year

**July 2016** 

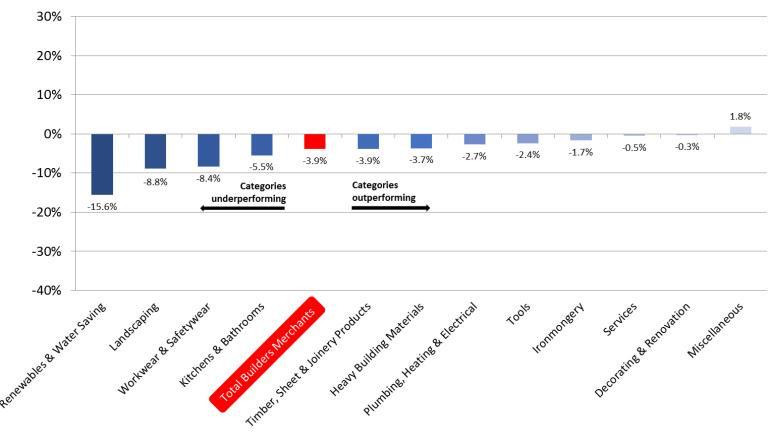
#### July 2016 v July 2015



# Monthly: this month v last month

**July 2016** 

#### **July 2016 v June 2016**



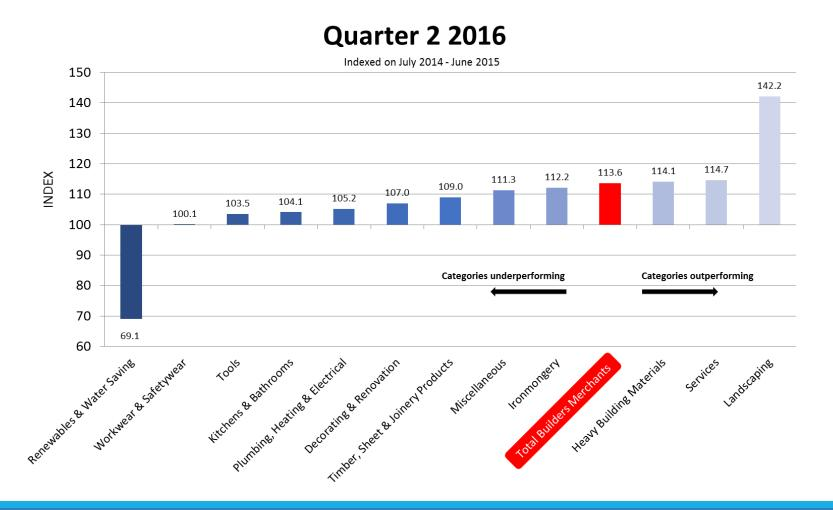
### Quarterly: Index and Categories

Quarterly (Indexed on July 2014 to June 2015)

VALUE EX VAT £	Index	Q3, 2015	Q4, 2015	Q1, 2016	Q2, 2016
Total Builders Merchants	100	108.7	95.4	99.8	113.6
Timber, Sheet & Joinery Products	100	108.3	96.6	100.0	109.0
Heavy Building Materials	100	108.9	94.5	99.3	114.1
Decorating & Renovation	100	110.4	98.1	99.6	107.0
Tools	100	102.5	95.1	97.8	103.5
Workwear & Safetywear	100	108.0	104.9	108.2	100.1
Ironmongery	100	109.1	101.6	107.5	112.2
Landscaping	100	115.9	81.3	89.9	142.2
Plumbing, Heating & Electrical	100	104.1	109.0	112.0	105.2
Renewables & Water Saving	100	82.5	90.5	74.1	69.1
Kitchens & Bathrooms	100	106.6	98.5	103.7	104.1
Miscellaneous	100	103.4	99.0	108.1	111.3
Services	100	107.9	99.0	101.0	114.7

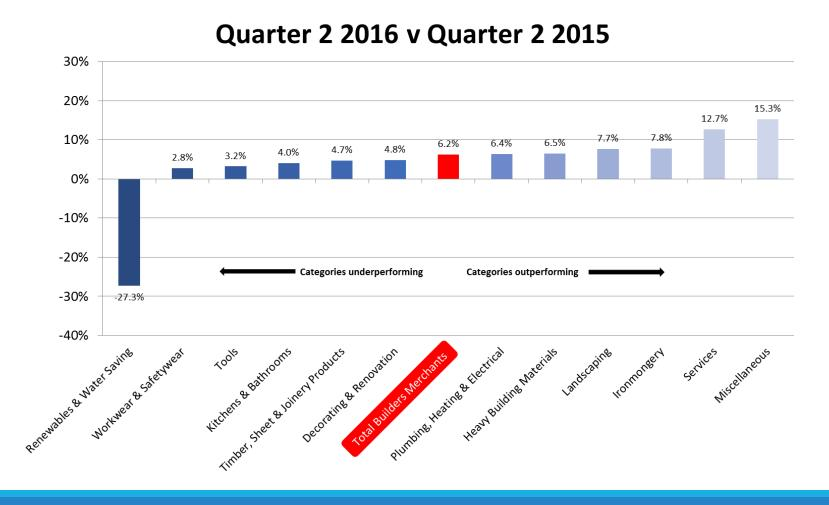
### Quarterly: Index and Categories

Q2, 2016



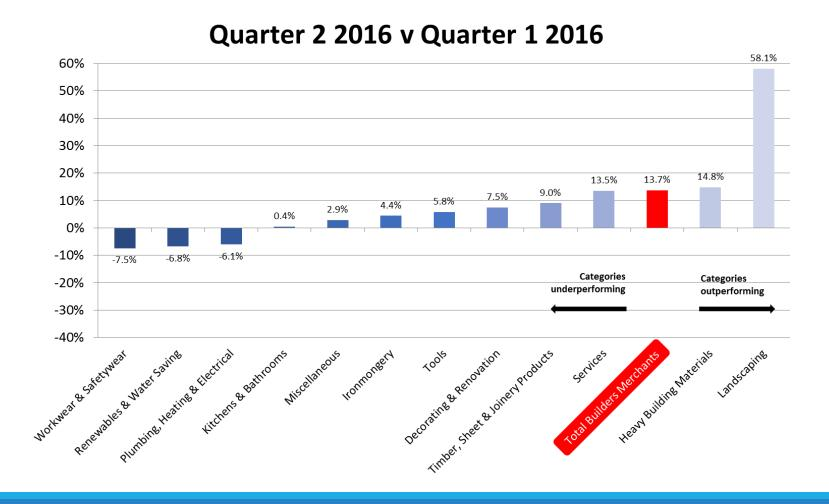
# Quarterly: this year v last year

Q2, 2016



# Quarterly: quarter on quarter

Q2, 2016



### Overview





#### John Newcomb, Managing Director BMF

July's builders' merchants' sales, the first full month after the EU Brexit vote were down year on year, but the index which is based on 12 months' sales from July 2014 June 2015 remained positive at 111.1.

#### Year on year

Total Builders Merchant July sales were 3.7% down on the same month in 2015. Heavy Building Materials, the largest BMBI category, was down 3.2% and the second largest, Timber & Joinery Products was 5.3% lower. Six other categories did less well than merchants generally, including Plumbing Heating & Electrical (-6.3%) and Kitchens & Bathrooms (-9.5%).

However with two fewer trading days this year, total sales per day were 5.5% higher.

#### Month on month

Compared with June, sales in July were down 3.9% with one less trading day contributing. Heavy Building Materials slipped 3.7%, Landscaping was 8.8% lower and Renewables & Water Saving, a small volatile category was down 15.6%. Tools (-2.4%), Ironmongery (-1.7%) and Decorating & Renovation (-0.3%) were marginally lower.

#### Rolling three months

Total sales in the three months May to July were 4.1% up on the three months February to April, helped by two additional trading days. Landscaping gained 22.9%, in a seasonal surge, and Heavy Building Materials (+4.5%) were also ahead of total sales. Kitchens & Bathrooms (-5.8%) and Plumbing Heating & Electrical (-10.4%) were the weakest categories.

#### Index

All but two categories had positive indices in July. Landscaping (132.0) and Heavy Building Materials (111.9) were up on the Total Builders Merchant index (111.1). Workwear & Safetywear (98.5) and Renewables & Water Saving (63.7) were the only two below 100.

As the ONS said, there was very little anecdotal evidence that the vote to leave the EU had affected construction output in July. The August BMBI report will provide a further indication, although a difference in trading days with August 2015 will complicate like-for-like comparisons when establishing the effects of Brexit in building and RMI markets.

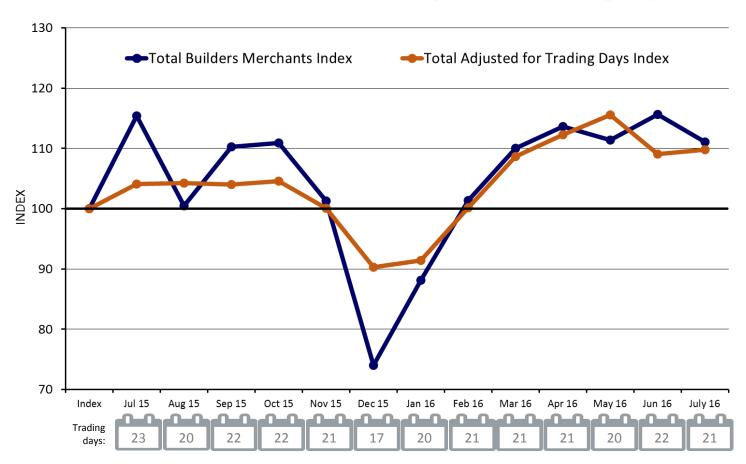
For greater detail and benchmarking your market please contact GfK.

### Monthly Index

#### **Adjusted for Trading Days**



#### Total Builders Merchants Index v Total Adjusted for Trading Days Index





### The Expert Panel

#### **Speaking for their markets**



The Builders Merchant Building Index (BMBI) includes a growing panel of industry Experts. In each quarterly report they comment on the market, with a particular focus on the story behind the trends.

Experts are leading brands, or brands aspiring to become leaders, who are the voice of their markets.

To access the Q2 2016 report, which includes commentary from our experts, click here

#### Meet the Builders Merchant Building Index Experts:

Steve Halford, Managing Director, Crystal Direct is BMBI's Expert for PVCU Windows and Doors



No.1 for choice . No.1 for colour

John Duffin, Managing Director Keylite Roof Windows is BMBI's Expert for Roof Windows.



**Nigel Cox,** Managing Director Timbmet is BMBI's Expert for Timber & Panel Products











**Steve Durdant-Hollamby**, Managing Director, AWMS is BMBI's Expert for Civils, Metal Rainwater & Drainage



**Keith Ellis**, Commercial Director, Hanson Cement is BMBI's Expert for Cement and Aggregates



**Andy Williamson**, Group Managing, Director IKO plc is BMBI's Expert for Roofing Products









Derrick McFarland, Managing Director, Keystone Group UK is BMBI's Expert for Lintels



John Sinfield, Managing Director Knauf Insulation is BMBI's Expert for Mineral Wool Insulation







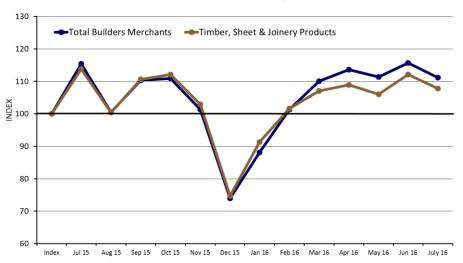




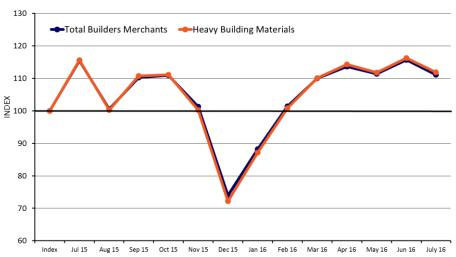
**July 2016** 



#### **Timber, Sheet & Joinery Products**



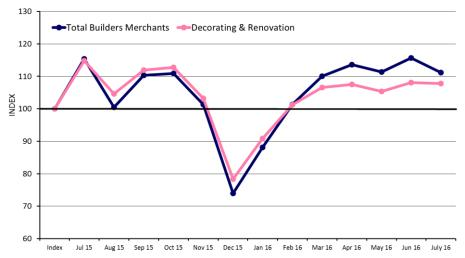
#### **Heavy Building Materials**



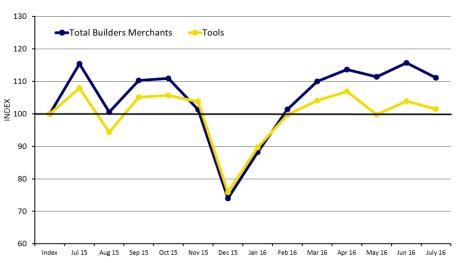
**July 2016** 



#### **Decorating & Renovation**



#### **Tools**



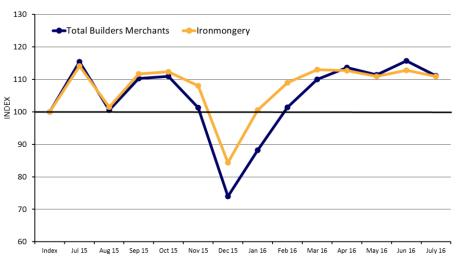
**July 2016** 



#### Workwear & Safetywear



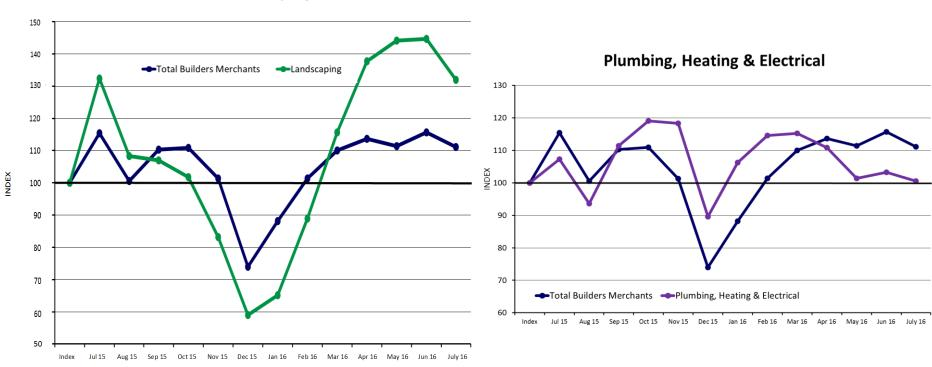
#### Ironmongery



**July 2016** 



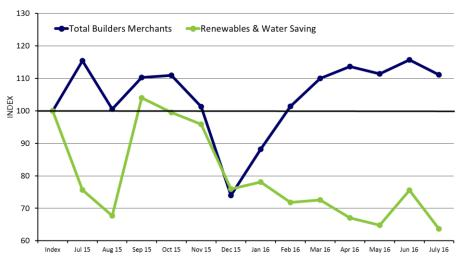
#### Landscaping



**July 2016** 



#### **Renewables & Water Saving**

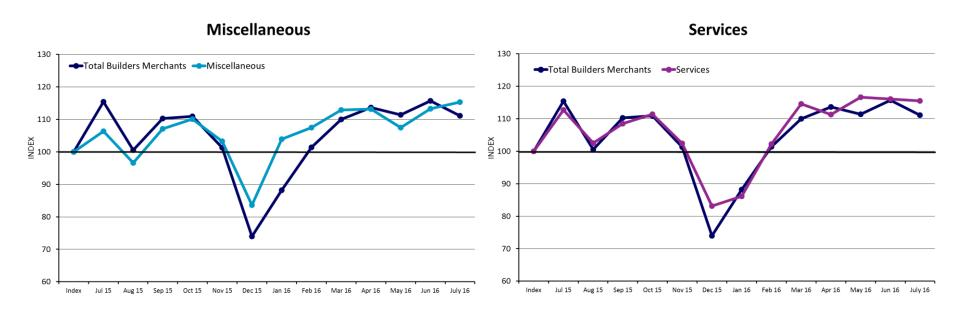


#### Kitchens & Bathrooms



**July 2016** 



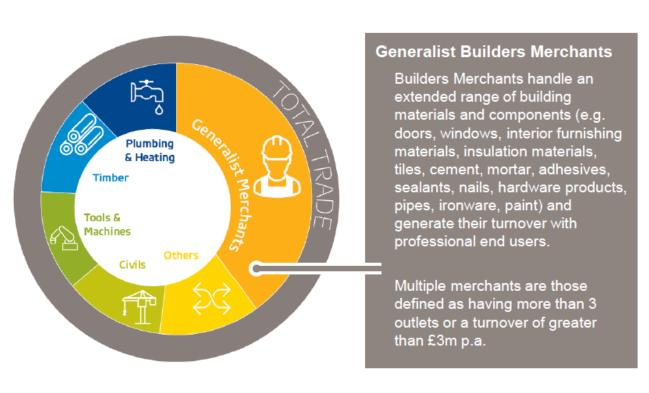


### GfK's Panel

#### **Generalists Builders Merchant Panel (GBMs)**

# GFK

#### The Multiple Generalist Builders Merchants Channel



#### **Examples include:**



### GfK Insights Methodology









### GfK Insights Methodology







Define sample requirements



GfK collect live sales-out data from our panel of merchant partners.

We add value to that data through the application of each sold product's unique technical features. We compare like-for-like products and categories from like-for-like merchants and aggregate this within our reports.

Our international methodology is based on robust scientific principles and delivers continuous, reliable information that can be applied to your business requirements.

### GfK's Product Categories

Reports cover category headline values & in-depth, brand-level insights

#### Headline values available

#### **Timber & Joinery Products**

Timber Sheet Materials Cladding

Flooring & Flooring Accessories

Mouldings

Stairs & Stairparts Window & Frames

Doors/Door Frames

#### **Heavy Building Materials**

Bricks Blocks & Damp Proofing Drainage/Civils/Guttering Lintels

Cement/Aggregate/Cement Accs

Concrete Mix/Products
Plasters Plasterboards And Accessories

Roofing Products Insulation

Cement Mixers/Mixing Buckets Products

**Builders Metalwork** 

Other Heavy Building Equipment/Material

#### Decorating

Paint/Woodcare
Paint Brushes Rollers & Pads
Adhesives/Sealants/Fillers
Tiles And Tiling Accessories

Decoration Preparation & Decorating Sundries Wall Coverings

#### Tools

Hand Tools Power Tools Power Tool Accessories Ladders & Access Equipment

#### Workwear And Safetywear

Clothing Safety Equipment

#### Ironmongery

Fixings And Fastenings Security Other Ironmongery

#### Landscaping

Garden Walling/Paving
Driveways/Block Paving/Kerbs
Decorative Aggregates
Fencing And Gates
Decking
Other Gardening Equipment

#### Plumbing Heating & Electrical

Plumbing Equipment
Boilers Tanks & Accessories
Heating Equipment/Water Heaters/Temperature
Control/Air Treatment
Radiators And Accessories
Electrical Equipment
Lighting And Light Bulbs

#### Renewables And Water Management

Water Saving
Renewables & Ventilation

#### Kitchens & Bathrooms

Bathroom (Including Showering)
Fitted Kitchens
Major Appliances

#### Miscellaneous

Cleaning/Domestic/Personal Automotive Glass Other Furniture & Shelving

#### Services

Other Misc

Toolhire / Hire Services Other Services





### In-depth product group reporting

Monthly sales values, volumes, pricing analysis & distribution facts available by brand and key product features.

For insights on your product group please contact Pete Church at GfK (pete.church@gfk.com).

#### **Available categories:**

#### Heavyside

Bricks Insulation

#### Lightside

Emulsion Paints (incl. Masonry & Base)

Trim Paints

Primers/Undercoats

Woodcare

Adhesives


Sealants

Fillers/PU Foam

Tile Fixing (Adhesives/Grout)



The first Moving Annual Totals (MAT) show strong year on year growth to June 2016. How will this change in the coming months?

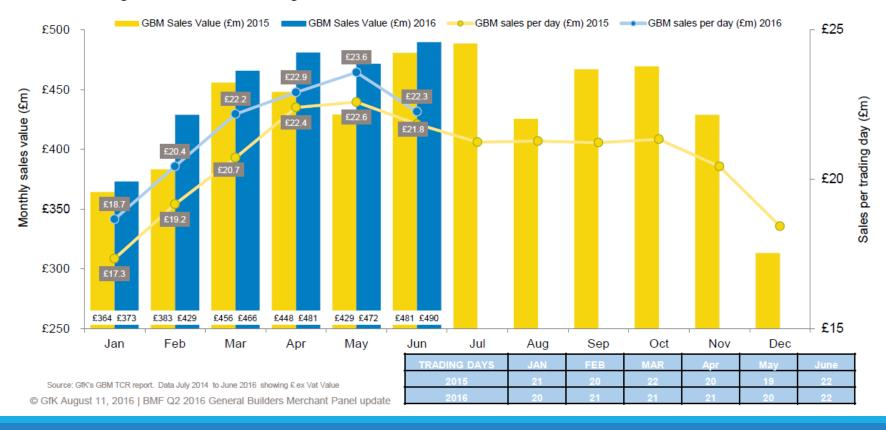


Source: GfK's GBM TCR report. Data July 2014 to June 2016 showing £ ex Vat Value



Growth continues in each month YoY.

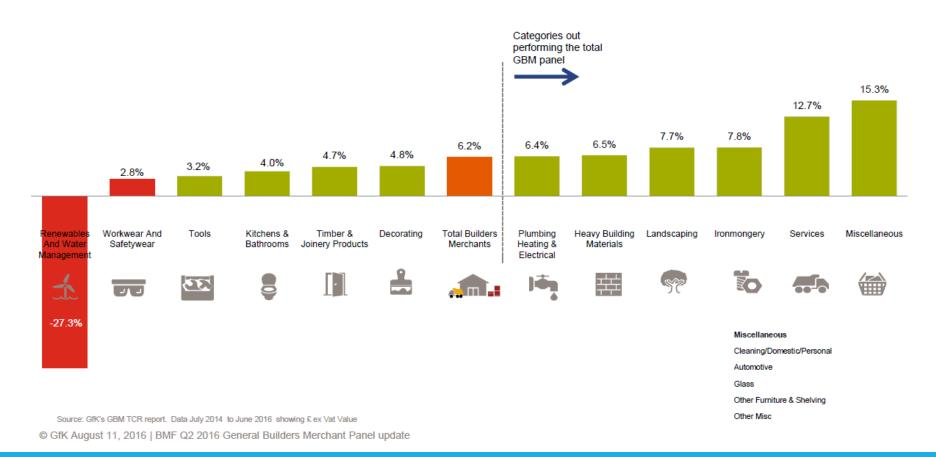
With building projects long lead time when do we expect to see any impact from Pre and Post Brexit's cautious investment warnings? Will low borrowing rates and housing demand maintain growth rates?





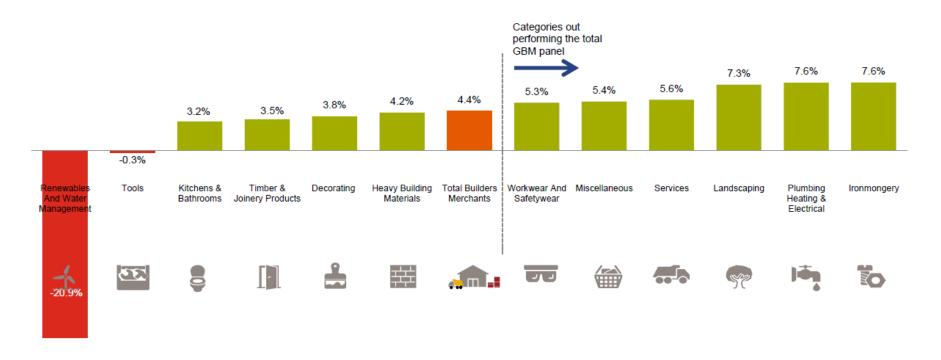
Quarter 2 YoY sales growth in all categories except Renewables.

Particularly strong in Ironmongery, Plumbing and Heating and Landscaping.



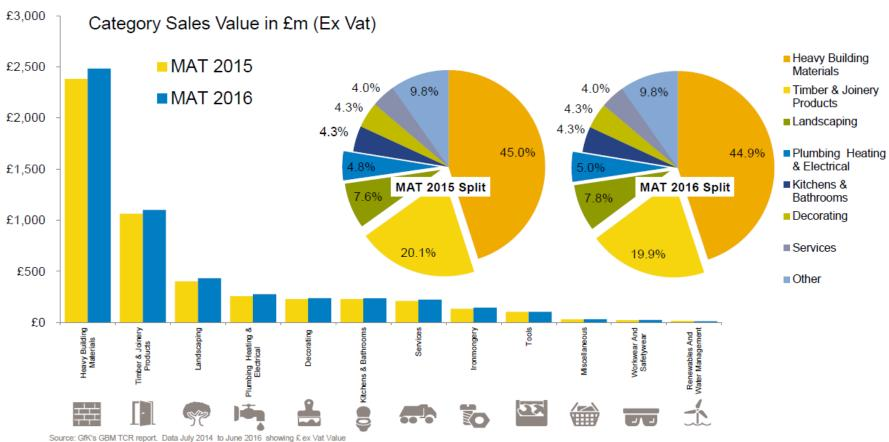


The first MAT sales show growth YoY in all categories except Renewables. Particularly strong in Ironmongery, Plumbing and Heating and Landscaping.



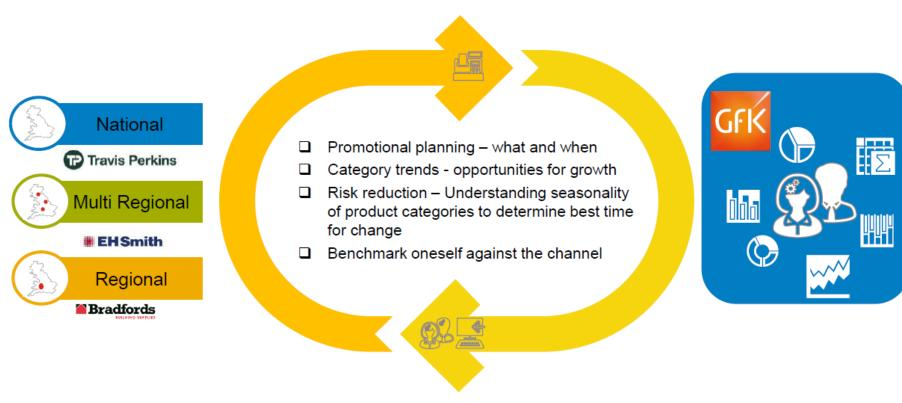
Source: GfK's GBM TCR report. Data July 2014 to June 2016 showing £ ex Vat Value
© GfK August 11, 2016 | BMF Q2 2016 General Builders Merchant Panel update

#### Total GBM sales value by Category showing consistency of results YoY



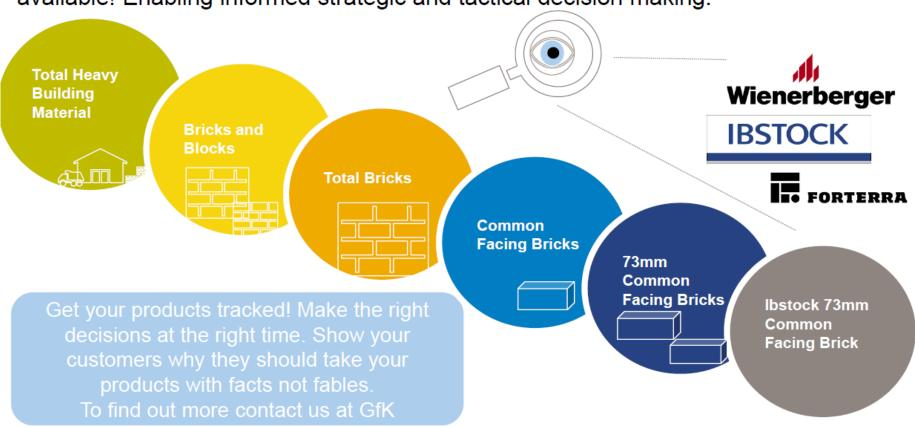
How can these top level insights help.





GFK

Bricks Product Group insights at feature by brand level are now available! Enabling informed strategic and tactical decision making.

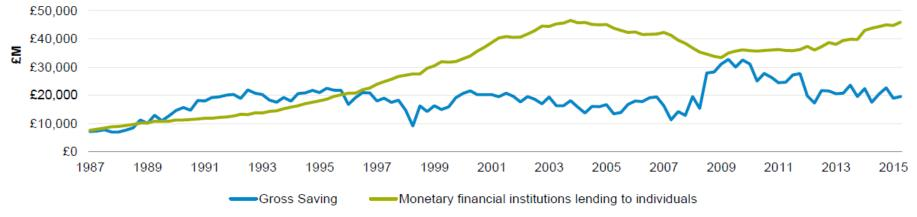




#### Comparing borrowing to saving

Quarterly savings (household) and quarterly unsecured gross lending (individuals)

- While borrowing has always outpaced saving, between 1997 and 2005 a large disparity developed
- This disparity is occurring again as we enter 2016
- Saving reached a low as fear of bank losses peaked, then grew as fear of unstable spending conditions peaked.
- Over recent years, the gap between borrowing and saving is once again beginning to widen as lendings outstrip savings.
- Lending to individuals increased 4.9% in Q1 2016 compared to the same quarter in the previous year.
- Q1 2016 Savings increased by 11.4% compared to Q1 2015



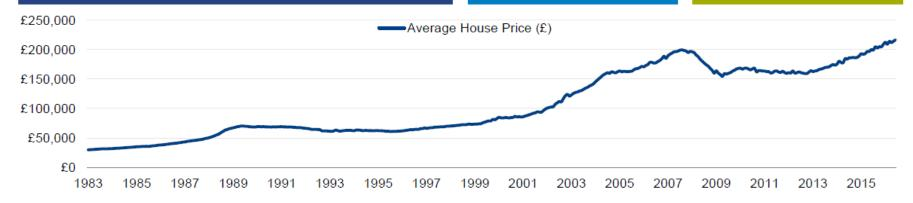
Source: Office for National Statistics

### Standardised average house prices



Average Price (year	end)	
1995	£62,374	-10%
2000	£84,868	+36%
2005	£163,139	+92%
2010	£168,390	+3%
2013	£174,220	+3%
2014	£189,426	+8%
2015	£208,286	+10%

- Housing demand continues to be supported by an economic recovery that is gathering pace, with employment levels growing and rising consumer confidence, although real earnings growth remains sluggish
- At the end of June 2016, the average house price in the UK was £216,823. An increase of 1.3% on the previous month
- The annual rate of house price growth fell to 8.4% the lowest level for 11 months



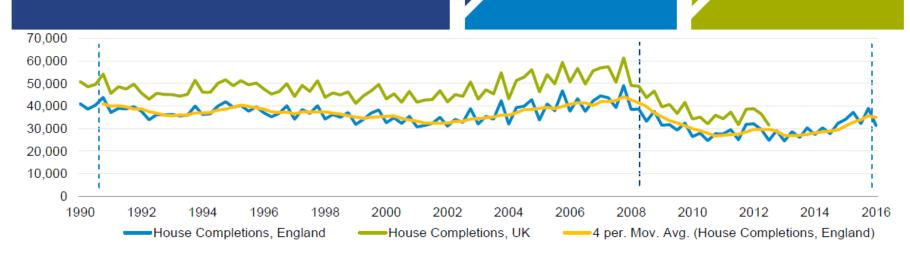
Source: Lloyds Banking Group plc

### GFK

#### New house builds

#### Quarterly

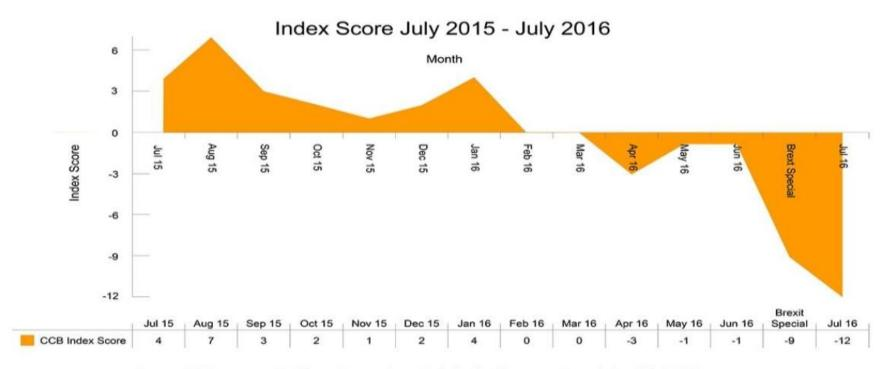
- Home construction dropped off from the 2007 high, with a large number of construction firms leaving the market. As a result we are now seeing housing price uplifts, as the supply of affordable housing is not meeting current demand
- Looking at a 4 period moving average, the recent trend of continued growth may be beginning to end in 2016
- In Q1 2016, 31,240 permanent dwellings were completed, compared to a Q1 2015 figures of 34,110 (-8.4%)



Source: GOV.UK



Brexit causes dramatic 11-point drop in consumer confidence to -12



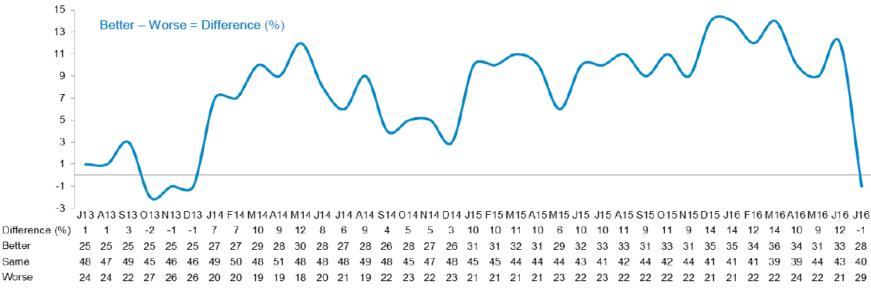
Source: GfK Consumer Confidence Barometer on behalf of the European Commission (July 2016)

#### Consumer Confidence Barometer



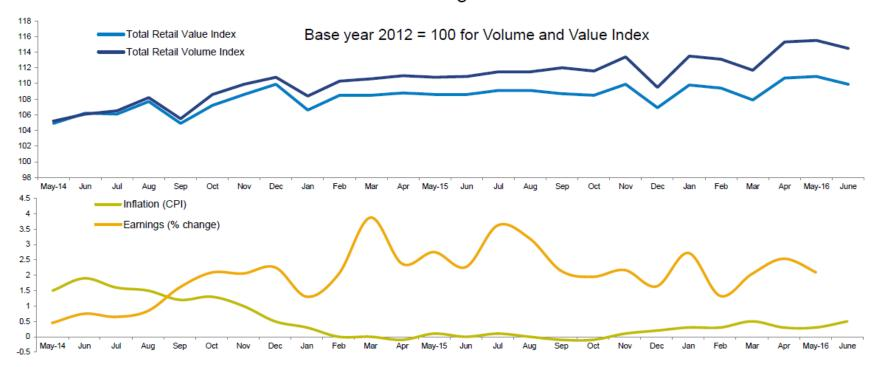


How do you think your household's financial position will change over the next twelve months?





Wage Inflation in decline, Inflation growing, continued gap between Volume and Value within the Retail Index showing price pressures. Will the recent cut in Interest Rates maintain demand? Quarter 3 will give the best indications.



How will this effect building projects?

Source: Office for National Statistics Retail Index

### Contact Us

#### For further information





Ricky Coombes

Channel Account Manager
ricky.coombes@gfk.com



Peter Church

Business Development Manager

pete.church@gfk.com

tel +44 (0) 7342 056 050





Richard Frankcom

Senior Account Manager (Trade)

richard.frankcom@gfk.com

+44 (0) 20 7890 9543





Rikesh Patel

BMF Industry Analyst

rikesh.patel@bmf.org.uk

+44 (0) 2476 854987





Lucia Di Stazio

Managing Director

<u>lucia@mra-marketing.com</u>

+44 (0) 1453 521621



Mike Rigby

CEO <u>mike@mra-marketing.com</u> +44 (0) 7785 367 716



+44 (0) 7584 198134

Tom Rigby

Business Development Manager

tom@mra-marketing.com